

#### **CORPORATE OFFICE**

P.O. Box No. 502, Norzin Lam • Thimphu: Bhutan
Tel.: +975 3 324 497, 325 936, 331 291 • Fax: +975 2 327 546, 333 156
SWIFT CODE: PUNBBTBT • Website: www.drukpnb.bt



#### **THIMPHU BRANCH**

P.O. Box No. 502, Norzin Lam Thimphu: Bhutan Tel.: +975 3 324 497, 325936 Fax: +975 2 327 546, 333 156



#### PHUENTSHOLING BRANCH

P.O. Box No. 156, Zhung Lam Phuntsholing: Bhutan Tel.: +975 5 253 660, 253 661, 253 662 Fax: +975 5 253 669



#### **WANGDUE BRANCH**

P.O. Box No.1305, Bajo Town Wangdue Phodrang: Bhutan Tel.: +975 2 481 932, 481 931 Fax: +975 2 481 932



#### **GELEPHU BRANCH**

P.O. Box No. 156, Jangchub Lam Gelephu: Bhutan Tel.: +975 6 252 246 Fax: +975 6 252 245



#### PARO BRANCH

Paro Town Paro: Bhutan Tel.: +975 8 271 036 Fax: +975 8 271 038



#### **TRONGSA BRANCH**

MHPA Colony, Dangdung Trongsa: Bhutan Tel.: +975 3 528 012 Fax: +975 3 528 013



#### **SAMTSE BRANCH**

Main Town Samtse: Bhutan Tel.: +975 5 365 419 Fax: +975 5 365 420



#### **BUMTHANG BRANCH**

Dekiling, Near Hospital Bumthang: Bhutan Tel.: +975 2 630 037 Fax: +975 2 630 038



#### **OLAKHA BRANCH**

Opposite Lungtenphu helipad Thimphu: Bhutan Tel.: +975 2 341530

## **Table of Contents**

1.	Director's Report: 2023	1
2.	CEO's Report	5
3	Independent Auditor's Report on the Financial Statements for year ended 31st December 2023	7
4	Minimum Audit Examination and Reporting Requirements	13
5	Computerized Accounting Environment	15
7	General	16
8	Statement of Financial Position as at 31st December, 2023	18
9	Statement of Comprehensive Income for the year ended 31st December, 2023	19
10	Cash Flow statement for the year ended 31st December, 2023	21
11	Statement of Changed in the Equity for the year ended 31st, December 2023	23
12	Notes to Financial Statements for the Year Ended 31.12.2023	24
13	Significant Accounting Judgements, Estimates And Assumptions	25
14	Income Tax	45
15	Depreciation Schedule	47
16	RMA Disclosures	60





Staff members of Corporate Office



Staff members of Branch Office Thimphu



Staff members of Branch Office, Olakha Thimphu



Staff members of Branch Office, Phuentsoling





Staff members of Branch Office, Gelephu



Staff members of Branch Office, Paro



Staff members of Branch Office, Bajo, Wangduephodrang



Staff members of Branch Office, Bumthang



Staff members of Branch Office, Trongsa



Staff members of Branch Office, Samtse

## **BOARD OF DIRECTORS**



**Aum Sangay Om** *Chairperson* 



**Sonam Tashi** Independent Director







**Sanjay Varshneya** *PNB Nominated Director* 

**Amit Kumar Srivastava** *PNB Nominated Director* 



**Vijay Kumar** *Chief Executive Officer* 





## Druk PNB Bank Ltd.

...your partner in growth!

## Director's Report: 2023

#### Dear Shareholders,

Druk PNB Bank Limited (DPNBL) takes immense pleasure in presenting its Annual Report for the year 2023. On behalf of the Board of Directors, I present before you the Annual Report of your Bank for the year ended 31st December 2023. The report highlights the DPNBL's achievements during the year and the final accounts of your Bank is in compliance to Bhutanese Accounting Standards (BAS).

Your Bank has completed 13 years of successful operations in 2023. It has registered a growth in total business from Nu.39,300.26 Million in 2022 to Nu.44,824.75 Million, showing a growth of 14.06%, comprising of Nu 25,088.10 Million as Deposits and Nu. 19,736.65 Million as advances.

#### **Net Profit:**

In 2023, the Bank earned total income of Nu.1,074.28 million against total expenditure of Nu. 550.84 million. The Net profit of the Bank for the year stood at Nu.523.44 million (as per BAS).

## Capital & Reserve:

In order to strengthen bank's capital funds, Nu. 272.14 Mn may be transferred to General Reserves, Nu. 5.47 Mn for Foreign Exchange Fluctuation Reserve and the rest to Bank's Retained Earnings. This would improve the bank's capital fund to Nu. 4,033.89 million as compared to Nu. 2,208.40 million as on 31.12.2022.

#### **Board of Directors:**

As on 31st December 2023, there were six directors on the Board of the Bank, comprising the Chairman, the CEO, two PNB nominee directors and two Independent Directors.

The Board met four times during the year complying with the requirements of the Companies Act of Bhutan, 2016 and RMA Prudential Regulations. The quorums of these meetings were duly maintained. The statutory records/documents have been duly maintained by the Bank as per the requirement of the Companies Act of Bhutan, 2016.

## **Corporate Governance:**

The Bank is committed to best practices in Corporate Governance by adhering to high standard of transparency, accountability, ethical business practices, operational efficiencies and social responsiveness for maximizing interest of all the shareholders.

As a listed company, Bank is complying with various regulatory requirements. Bank has complied with the guidelines of the Royal Monetary Authority of Bhutan and the Royal Security Exchange of Bhutan on the matters relating to corporate governance, which has been examined by the Statutory Auditors.

## **Statutory Compliance:**

The Bank has complied with all regulatory norms in respect of classification of assets; provisioning on loans as per the quality, exposure limits to single largest borrower & ten largest borrowers; Cash Reserve Ratio (CRR) and Statutory Liquidity Ratio (SLR) and other guidelines of RMA at all times.

## Staff training and welfare:

The training availed during the year 2023

S1.No	Training	Training Provider	No. of Employee who attended the training
1	Induction Training of new recruits	FITI	11
2	Data Centre	PNB, India	5
3	Digital Marketing Strategy	FITI	1
4	Coaching Skills for manager	FITI	2
5	Rupay BHIM	PNB, India	3
6	Sumtag and Ngagdron	FITI	1
7	AML/CFT	FITI	1
8	<ul> <li>a. Risk Management covering</li> <li>Credit Risk, Operation Risk &amp;</li> <li>Market risk</li> <li>b. Treasury Management</li> <li>c. Project Financing</li> <li>d. Import &amp; Export and Trade</li> <li>Finance e. Digital Market, IAD</li> </ul>	PNB, India (Virtual)	9
	Total		33



#### **Statutory Auditors:**

M/s. Raj Kumar Kothari & Company, Chartered Accountants firm, Kolkata have audited the bank's books of accounts for the year ended 31st December 2023.

## **Acknowledgment:**

The Board expresses its sincere gratitude to the Royal Government of Bhutan, the Royal Monetary Authority of Bhutan, the Royal Securities Exchange of Bhutan and other regulators for their valuable guidance and support. The Board also would like to thank all the financial institutions in Bhutan and correspondent banks in India & other third countries for their cooperation and patronage. The Board acknowledges the gratifying confidence of the customers and shareholders and wishes to place on record its appreciation for the dedicated services and contribution made by the employees of the bank towards its growth and achievement during the year.

(Aum Sangay OM)

Chairperson

For and on behalf of the Board of Directors.







## **Druk PNB Bank Ltd.**

...your partner in growth!

## **CEO's Report:**

I, on behalf of the Board and the Management of Druk PNB Bank Limited would like to take this opportunity to place before you the financial highlights of this bank for the year ended 31st December 2023.

The total business of the bank stood at Nu.44,824.75 Mn during the year ended 2023 as against Nu. 39,300.26 Mn during 2022. The Bank registered a growth of 14.06% and also been able to achieve other business target set by the Bank's Board on various fronts. The total deposits of the Bank stood at Nu. 25,088.10 Mn showing a growth of 11.63% over previous year. The total advances of the Bank stood at 19,736.65 Mn showing growth of 17.29% over previous year. Our net profit is Nu. 544.28 Mn in 2023 (As per BAS).

Bank's high level of Customer Service ably backed by efficient technical support provided by the parent Bank- Punjab National Bank, which is a leading Public Sector Bank in India, has made remittances to India very fast and reliable, making lives of Bhutanese people, easier and hassle free. We are providing fast and efficient online remittance service facilities to the business as well as the ordinary people who are doing business with Indian and overseas business partner. The online remittance facilities are being done within the same day to enable our customers, a smooth flow of their business transactions. Prompt SWIFT services are provided to overseas business remittances as well. Our ATM, Master Cards are globally accepted and have helped many Bhutanese students studying in various third countries in different fields in meeting their living expenses and pay their tuition fees.

## **Financial Aspect**

Some of the key parameters from which the performance of your Bank can be gauged are as under:

(Nu. In Million)

Particulars	31.12.2023	31.12.2022	Variance
Total Business	44,824.75	39,300.26	14.06%
Total Deposits	25,088.10	22,473.70	11.63%
Total Advances	19,736.65	16,826.56	17.29%
Net Profit	544.28	214.34	153.93%
Operating Profit	732.03	455.65	-
Capital Funds	4,033.89	2,208.40	-
Capital Adequacy Ratio	20.31	13.36%	-
Gross NPL Ratio	0.78	0.92%	- 4
Net NPL Ratio	0.04	0.05%	

## The Significant achievements of the Bank are as below:

- There has been robust growth in net profit of the Bank, which is 153.93% from previous year.
- The Bank has surpassed the budget in profitability, in total deposits as well as in total advances.
- Net NPA of the Bank is lowest among all Banks in Bhutan.
- Data centre of the Bank has been shifted from PNB, India to Thimphu, Bhutan. This
  has been done to increase operational efficiency of the Bank.
- The Bank has acquired VISA principal license, which will increase out reach of Druk PNB Bank, locally as well as internationally.

## Service Delivery Channel

The Bank continues to serve the country through its nine branches, 30 ATMs and 299 POS machines in Thimphu (Main), Olakha (Thimphu), Phuentsholing, Wangdue, Gelephu, Paro, Dangdung-Trongsa, Samtse and Bumthang as the prospective customers are mainly concentrated in these areas.

#### Tashi Delek.

(Vijay Kumar) Chief Executive Officer





32, Ezra Street, 4th Floor Suite # 403, Kolkata- 700 001 Ph.: 2235-0677, 2234-1478 Website: www.rkkco.com E-mail:rkothari@cal3.vsnl.net.in ca.rkothari@gmail.com

## To Independent Auditor's Report on the Financial Statements for year ended 31 December 2023

To,

The Shareholders of the Druk PNB Bank Limited Thimphu
Bhutan.

## 1. Opinion

We have audited the financials statements of Druk PNB Bank Limited ('the Company'), which comprises the Statement of Financial Position as at 31 Dec. 2023, and the Statement of Comprehensive Income, Statement of Cash Flows and the Statement of Changes in Equity for the year then ended, and notes to the financial statements, including a summary of significant accounting policies.

In our opinion the accompanying financial statements present fairly, in all material respects, the financial position of the Company as at 31 Dec. 2023, and its financial performance and cash flows for the year then ended in accordance with Bhutanese Accounting Standards (BAS).

## 2. Basis for Opinion

We conducted our audit in accordance with the International Standards on Auditing (ISAs).

Our responsibilities under those standards are further described in the Auditor's Responsibilities for the Audit of the Financial Statements section of this report. We are independent of the Company in accordance with the ethical requirements that are relevant to our audit of the financial statements in Bhutan and we have fulfilled our ethical requirements in accordance with these requirements. We believe that the audit evidence we have obtained is sufficient and appropriate to provide a reasonable basis for our audit opinion.

## 3. Key Audit Matters

Key audit matters are those matters that, in our professional judgment, were of most significance in our audit of the financial statements for the financial year ended December 31, 2023. These matters were addressed in the context of our audit of the financial statements as a whole, and in forming our opinion thereon, and we do not provide a separate opinion on these matters.



## **Key Audit Matter**

## Impairment of Loans and Advances to Customers:

The assessment of impairment of loans and advances to customers involves significant judgment. The Bank adopts an individual impairment assessment approach for individually significant loans; and a collective impairment assessment approach for loans not individually significant or not individually Under the impaired. collective approach, assessment of future cash flows for loan portfolios is based on historical loss experience of loans with similar credit risk characteristics. with adjustments based on the impact from changes of and uncertainties in the macro-economic environment. The future cash flows for loans without collateral or guarantees, or that are not adequately collateralized, are subject to higher uncertainties.

Since loan impairment assessment involves judgment and assumptions, it is considered a Key Audit Matter in our audit.

#### How the Matter was addressed

#### and Our Audit Procedure:

We evaluated and tested the effectiveness of the design and implementation of key controls related to the credit approval process, post approval credit management,

loan grading system, collateral monitoring and loan impairment assessment, including testing of relevant data quality and information systems. We adopted a combination of riskbased and random sampling approach in our loan review procedures. We assessed the borrowers' repayment capacity taking into account the impacts of COVID-19 and evaluated the Bank's loan classification, taking into consideration post-lending investigation reports, borrowers' financial information, collateral valuation reports and other available information and in taking into consideration the fact that maximum advances are under moratorium period as per the deferment policy given by the local regulator (Royal Monetary Authority of Bhutan).

Furthermore, we evaluated and tested the design and operating effectiveness of internal controls related to disclosures of credit risk and impairment allowance.

#### **Our Results:**

The loan impairment process followed by Bank were found to be adequate and reliable considering the materiality of transactions and the observations.





#### **Key Audit Matter**

#### How the Matter was addressed

## Fair Value measurement of Financial Instruments:

Fair value of financial assets and financial liabilities are measured using valuation techniques including the Adjusted Net Asset Method where the financial instruments are not quoted in active markets. The inputs to these models are taken from observable markets where possible. However, where this is not feasible, a degree of judgment is required in establishing fair values. This especially pertains to investments in unlisted private companies. Judgments include considerations of inputs such as liquidity risk, credit risk and volatility that involve a high degree of estimation and judgment and could affect the reported fair value of the financial

#### **Our Audit Procedure:**

The Bank has carried out the valuation of its financial instruments per their policy which is consistent with prior years. Fair value estimation for their investments in unlisted companies was based on recent financial data received from the underlying investments. Wereviewed the valuation methodology of all of the Bank's financial instruments including a review of the controls over adjustments to mitigate model limitations and assumptions and made some recommendations to make the valuation policy more robust especially around the valuation of unlisted companies. **Our Results:** The results of our testing were satisfactory, and we considered the fair value of the

# and judgment and could affect the financial instruments (assets and liabilities) reported fair value of the financial recognized to be acceptable instruments.

## 4. Responsibilities of Management and Those Charged with Governance for the Financial Statements

The Management is responsible for the preparation and fair presentation of the financial statements in accordance with BAS and for such internal control as management determines is necessary to enable the preparation of financial statements that are free from material misstatement, whether due to fraud or error.

In preparing these financial statements, management is responsible for assessing the Company's ability to continue as a going concern, disclosing, as applicable, matters related to going concern and using the going concern basis of accounting unless management either intends to liquidate the Company or to cease operations, or has no realistic alternative but to do so.

Those charged with governance are responsible for overseeing the Company's financial reporting process.

## 5. Auditor's Responsibilities for the Audit of the Financial Statements

Our objectives are to obtain reasonable assurance about whether the financial statements as a whole are free from material misstatement, whether due to fraud or error, and to issue an audit report that includes our opinion. Reasonable assurance is a high level of assurance but is not a guarantee that an audit conducted in accordance with ISAs will always detect a material misstatement when it exists. Misstatements can arise from fraud or error and are considered material if, individually or in the aggregate they could reasonably be expected to influence the economic decisions of users taken on the basis of these financials' statements.

As part of audit in accordance with ISAs, we have exercised professional judgment and maintained professional skepticism throughout the audit. Our additional responsibilities are:

- i. To identify and assess the risks of material misstatement of the financial statements, whether due to fraud or error, to design and perform audit procedures responsive to those risks, and to obtain audit evidence that is sufficient and appropriate to provide a basis for our opinion. The risk of not detecting a material misstatement resulting from fraud is higher than for one resulting from error, as fraud may involve collusion, forgery, intentional omission, misrepresentations, or the override of internal control;
- ii. To obtain an understanding of internal control relevant to the audit in order to design audit procedures that are appropriate in the circumstances, but not for the purpose of expressing an opinion on the effectiveness of the entity's internal control;
- iii. To evaluate the appropriateness of accounting policies used and the reasonableness of accounting estimates and related disclosures made by management;
- iv. To conclude on the appropriateness of management's use of the going concern basis of accounting and, based on the audit evidence obtained, whether a material uncertainty exists related to events or conditions that may cast significant doubt on the entity's ability to continue as a going concern. If we conclude that a material uncertainty exists, we are required to draw attention in our auditor's report to the related disclosures in the financial statements or, if such disclosures are inadequate, to modify our opinion. Our conclusions are based on the audit evidence obtained up to the date of our auditor's report. However, future events or conditions may cause the Company to cease to continue as a going concern; and
- v. To evaluate the overall presentation, structure and content of the financial statements, including the disclosures, and whether the financial statements represent the underlying transactions and events in a manner that achieves fair presentation.

We communicate with the management, among others, the planned scope and timing of the audit and significant audit findings, including any significant deficiencies in in-



ternal control that we identify during the audit.

We also provide those charged with governance with a statement that we have complied with relevant ethical requirements regarding independence, and to communicate with them all relationships and other matters that may reasonably be thought to bear on our independence, and where applicable, related safeguards.

From the matters communicated with those charged with governance, we determine those matters that were of most significance in the audit of the financial statements of the current period and are therefore the key audit matters. We describe these matters in our auditor's report unless law or regulation precludes public disclosure about the matter or when, in extremely rare circumstances, we determine that a matter should not be communicated in our report because the adverse consequences of doing so would reasonably be expected to outweigh the public interest benefits of such communication.

#### 6. Report on Other Legal and Regulatory Requirements

As required by Section 266 of the Companies Act of Bhutan 2016, we enclose the Minimum Audit Examination and Reporting Requirements as *Appendix I* with statements on the matters specified therein to the extent applicable.

Further, as required under Section 265 of the Companies Act of Bhutan 2016, we report that:

- i. We have obtained all the information and explanations to the best of our knowledge and belief were necessary for the purpose of the audit;
- ii. In our opinion, proper books of accounts have been kept by the Company insofar as it appears from our examination of those books;
- iii. The Statement of Financial Position, Statement of Comprehensive Income, Statement of Cash Flows, and Statement of Changes in Equity dealt with in this Report have been prepared in accordance with BAS; and
- iv. Based on the information, explanations and management representations received during the course of our audit, the Company has complied with other legal and regulatory requirements.

In our opinion and to the best of our information and according to the explanations given to us, the aforesaid financial statements provide the information in the manner so required and give a true and fair view in conformity with the BAS, and provisions of the Companies Act of Bhutan, 2016.





For, Raj Kumar Kothari& Co. Chartered Accountants (FR No. 320166E)

Rurolliasi<sup>\*</sup>

Raj Kumar Kothari (Membership No. 055208)

PARTNER

Date:

Place: Thimphu, Bhutan



ORUKPN

Appendix I

## MINIMUM AUDIT EXAMINATION AND REPORTING REQUIREMENTS

As required by the minimum audit examination and reporting requirements under clause 266 of the Companies Act of Bhutan 2016, and on the basis of such checks as we considered appropriate and according to the information and explanation given to us, we further report that:

- 1. The Bank has maintained proper records of the property, plant & equipment in the assets register to show full particulars including quantitative details and situation of the assets. As explained to us, the property, plant & equipment have been physically verified by the management during the year in a phased/periodical manner which in our opinion is reasonable having regard to the size of Bank and nature of its assets. As informed, no material discrepancies were noted in the physical verification.
- 2. None of the property, plant & equipment has been revalued during the year.
- 3. The Bank has not taken any loan secured or unsecured from Companies under the same management terms of which are prejudicial to the interest of the Company.
- 4. The Bank has not granted any loan, secured or unsecured to other companies, firms or other parties and / or to companies under the same management terms of which are prejudicial to the interest of the Company.
- 5. No excessive / frequent advances are generally granted and accumulation of large advances against particular individual is generally avoided.
- 6. The loans / advances granted to officers / staffs are in keeping with the provision of Service Rules and no excessive / frequent advances are granted and accumulation of large advances against particular individual is avoided.
- 7. In our opinion and according to the information and explanation given to us the Bank has established adequate system of internal controls to ensure completeness, accuracy and reliability of accounting records, carrying out the business in an orderly and efficient manner, to safeguard the assets of the Bank as well as to ensure adherence to the rules, regulations and systems and procedures.
- 8. Fund based / Non-fund based facilities were provided to the Directors or any other parties related to the Directors or with company or firms in which the Directors are directly or indirectly interested under similar terms and conditions as are applied with other parties. Such transactions have been adequately disclosed in the financial statements. Such terms and conditions are not prejudicial to the interest of shareholders and other Directors of the Ba<mark>nk.</mark>

- 9. In our opinion, the transactions of purchase and sales of goods and services made in pursuance of contracts or arrangements entered into with the directors or their relatives, companies or firms in which the directors are directly or indirectly interested have been made at prices, at which the transactions for similar goods or services have been made with other parties. Such transactions have been adequately disclosed in the financial statements. Such terms and conditions are not prejudicial to the interest of shareholders and other Directors of the Bank.
- 10. According to the records, the Bank is regular in depositing rates and taxes, duties, provident funds and other statutory dues with the appropriate authority.
- 11. There are no undisputed amoun<mark>ts payable in resp</mark>ect of rates, taxes, duties, provident fund and other statutory dues outstanding at the year-end.
- 12. No personal expenses of employees or directors have been charged to the Bank accounts other than that payable under contractual obligations or in accordance with generally accepted business practice.
- 13. In our opinion and on the basis of information and explanation given to us, the management of liquid resources, particularly cash / bank and short-term deposits etc is reasonably adequate and excessive amounts are not lying idle in non-interest-bearing accounts.
- 14. In our opinion and on the basis of available records and information, the activities carried out by the Bank are lawful and intraviral to the Articles of the Incorporation of the Bank.
- 15. In our opinion and according to the information and explanations given to us, other than the remunerations to the Chief Executive Officer, and sitting fees to other Directors, no other payments in cash or in kind, has been paid to them or any of their relatives, in the nature of remuneration or commission. The remunerations and sitting fees paid to the Chief Executive Officer, and the Directors, are disclosed in the Financial Statement.
- 16. The Bank has established an effective budgetary control system
- 17. As represented to us, the directives of the Boards have been complied with.
- 18. So far as we have been represented and our knowledge is concerned, the officials of the Bank have not transmitted any price sensitive information which is not made public, unauthorized to their relatives / friends / associates or close persons which would directly or indirectly benefit themselves.
- 19. The Bank has maintained the adequate documents and records where it has granted loans and advances for which agreements have been drawn up and timely entries have been made therein.

- 20. The Bank has not dealt or traded in shares, securities and other investment during the year.
- 21. The Bank has adequate records for funds collected from depositors and for interest payments.
- 22. The Bank has complied with the requirements of Financial Service Act of Bhutan, 2011 and any other applicable laws, rules and regulations and guidelines issued by the appropriate Authorities.
- 23. The requirements of RMA Prudential Regulations, 2016 relating to provisioning for the non-performing assets including loans and advances have been complied with.
- 24. Recognition of interest income in respect of non-performing assets has been complied with.
- 25. The assets hypothecated against loans and advances have been physically verified, properly valued, mortgage deed executed and ensured that the assets are free of any prior lien or charges.
- 26. Proper analysis is carried out before re-phasing / rescheduling of loans.

There is a system to ensure that additional loans are not granted to those who have defaulted payments of previous advances.

## **Computerized Accounting Environment**

- 1. The Organizational and system development controls are adequate relative to size and nature of computer installations.
- 2. There are adequate safeguard measures and backup facilities exist in relation to computer facilities.
- 3. The backup facilities and disaster recovery measures include keeping files in different locations.
- 4. The operational controls have been established with the implementation of the CBS to ensure correctness and validity of input data and output information.
- 5. The measures to prevent unauthorized access over the computer installation and files are adequate.
- 6. As informed, wherever there is data migration during change over to new system, it is managed effectively to ensure completeness and integrity of data as well as smooth operation of the system.



#### General

## 1. Going Concern

Based on the net asset position reflected by the statement of financial position as at 31 December, 2023 and audited by us in accordance with the Bhutan Accounting and Auditing Standard of Bhutan and on the basis of such other tests as we considered necessary in this regard alongside with the forecast by the management, the company cannot be judged as sick business entity.

## 2. Ratio Analysis

Financial and Operational Ratio Analysis for 2023 and 2022 in respect of the company is annexed.

## 3. Compliance with the Companies Act of Bhutan

The Company has complied with the applicable laws, rules & regulations, systems, procedures & practices as per the requirements of the Companies Act of Bhutan, 2016.

## 4. Adherence to Laws, Rules and Regulations

The audit of the company is governed by the Companies Act of Bhutan, 2016 and the scope of audit is limited to examination and review of the Financial Statement as produced to us by the management. In the course of the audit we have considered the compliance of provisions of the said Companies Act, its Articles of Incorporation and applicable BAS, and also the Corporate Governance Guidelines.

For, Raj Kumar Kothari& Co. Chartered Accountants (FR No. 320166E)

(Rurolliasi)

Raj Kumar Kothari (Membership No. 055208)

**PARTNER** 

Date:

Place: Thimphu, Bhutan







derester. A 🐢 K -rederester. A 🖎 rederester. A 🖎 rederester A 💰 🖎 -rederester. A 🐗 K -rederester

#### Druk PNB Bank Ltd. Statement of financial position as at 31st December, 2023

otatement of intancia	ii posit	ion as at 31st Decemb	All figures in Nu.
Particulars	Note	As at 31st December,	As at 31st December,
Particulars	no	2023	2022
Assets			
Cash and cash equivalents	13	445,562,717.45	652,936,660.63
Cash & Balances with Central Bank	13	<b>4,</b> 008,146,944.64	5,205,390,437.79
Loans and advances to customers	14	19,383,741,186.81	16,488,375,888.74
Investment securities	15	6,511,945, <mark>110</mark> .67	3,407,569,869.44
Current tax assets	16	86,745,644.58	66,812,802.87
Property, Plant and equipment	4	54,267,658.44	57,366,993.97
Intangible assets	4A	2,017,838.72	2,574,838.72
Deferred tax assets	3	6,721,671.65	207,049.89
Other assets	17	678,709,166.42	418,010,533.47
Total assets		31,177,857,939.39	26,299,245,075.53
Liabilities			
Deposits from banks	18	259,523,322.64	267,532,130.37
Deposits from customers	19	25,088,098,120.57	22,473,703,533.66
Debt securities in issue	20	671,784,747.77	502,696,990.88
Provisions	21	126,424,829.87	105,217,034.23
Deferred tax liabilities	3	_	432,324.88
Other liabilities	22	998,139,852.40	741,264,550.22
Total liabilities		27,143,970,873.25	24,090,846,564.25
Equity			V K
Share capital	23	1,680,040,440.00	840,002,022.00
Share premium	24	741,164,954.00	153,150,800.00
Reserves			
Statutory reserves	24	877,357,942.89	605,218,014.98
Retained earnings	24	686,962,326.33	546,299,267.98
Other comprehensive income	24	(21,002,320.06)	(161,480.13)
Foreign fluctuation reserve	24	69,363,722.99	63,889,886.45
Total equity		4,033,887,066.15	2,208,398,511.28
Total liabilities and equity		31,177,857,939.39	26,299,245,075.53
Significant accounting policies	1		

The accompanying notes form an integral part of the Financial Statements

Signed in terms of our attached report of even date

For Raj Kumar Kothari & Co.

Chartered Accountants

Firm Registration Number: 320166E

Ruyounavi Partner

Membership No: 055208 Place: Thimphu, Bhutan

Date:

(Vijay Kumar) Chief Executive Officer

> Aum Sangay Om (Chairperson)

(Director)

For and on behalf of the Board of Directors





			All figures in Nu.
Particulars	Note no	For the year ended 31st December, 2023	For the year ended 31st December, 2022
Interest income calculated using the		313t December, 2023	515t December, 2022
effective interest method	5	<b>2</b> ,027,079,274.71	1,509,491,722.65
Other interest income	5	-	-
Interest expense	6	(1,102,353,384.22)	(938,105,802.67)
Net interest income		924,725,890.49	571,385,919.98
Fee and commission income	7	96,560,505.13	122,639,532.91
Fee and commission expense	8	(781,330.20)	(905,893.84)
Net fee and commission income		95,779,174.93	121,733,639.07
Net trading income		21,895,346.17	28,615,213.84
Other income	9	31,880,520.44	6,345,177.44
Total revenue		1,074,280,932.03	728,079,950.33
Impairment losses on financial instruments	10	14,727,277.44	156,403,080.72
Personnel expenses	11	157,300,754.75	131,405,321.10
Depreciation and amortisation	4	15,618,936.52	14,573,599.27
Other expenses	12	169,328,009.26	126,448,129.68
Total expense		356,974,977.97	428,830,130.76
Profit before tax		717,305,954.06	299,249,819.57
Income tax expense	3	(173,026,098.26)	(84,908,514.78)
Profit for the period		544,279,855.80	214,341,304.79
Other comprehensive income			
(i) Items that will not be reclassified to profit and loss			
-Remeasurement of defined benefit liability			
(asset)		(27,723,152.37)	(5,736,856.38)
-Equity investments at FVOCI – net change		((4 (04 01)	(150, 405, 10)
in fair value		(64,634.21)	(178,495.18)
-Related tax		6,946,946.65	1,478,837.89
Total (i)		(20,840,839.94)	(4,436,513.67)
Other comprehensive income for net of tax		(20,840,839.94)	(4,436,513.67)
Total comprehensive income		523,439,015.87	209,904,791.12
Earning per Equity Share of Nu. 10 each			
Basic & Diluted EPS	25	4.15	2.50



For Raj Kumar Kothari & Co.

**Chartered Accountants** 

Firm Registration Number: 320166E

(Ruromani

Partner

Membership No: 055208 Place: Thimphu, Bhutan

Date:

For and on behalf of the Board of Directors

(Vijay Kumar) Chief Executive Officer

(Director)

ORUK PN

Aum Sangay Om (Chairperson)





Druk PNB Ba	ınk Ltd.	
Cash flow statement for the year	ended 31st Decemb	er, 2023
		All figures in Nu.
A. Cash flow from operating activities:	For the year ended	For the year ended
	31st December, 2023	31st December, 2022
Profit / (Loss) before tax	717,305,954.06	299,249,819.57
Add: Adjustment for Non-cash and non-operating items		
Depreciation and amortisation	15,618,936.52	14,573,599.27
Impairment losses on financial instruments	14,727,277.44	156,403,080.72
Prior period adjustment	-	(95,406,463.69)
Other comprehensive income	(20,840,839.94)	(4,436,513.67)
Interest expense recognised on fixed deposits as per EIR method	856,926.01	828,199.57
Discard of property, plant and equipment	-	728,357.96
Operating profit before working capital changes	727,668,254.09	371,940,079.72
Adjustments for movement in:		
(Increase)/decrease in loans and advances to customers	(2,910,092,575.71)	(3,372,490,645.64)
(Increase)/ decrease in other assets	(26 <mark>0,698,632.95)</mark>	(277,735,008.92)
(Increase)/ decrease in current tax assets	(1 <mark>9</mark> ,932,841.71)	(12,428,924.72)
(Increase)/decrease in deferred tax assets	(6,514,621.76)	11,367,847.88
Increase/(decrease) in deposits from banks	(8,008,807.73)	173,291,469.96
Increase/(decrease) in deposits from customers	2,614,394,586.91	6,073,443,059.05
Increase/(decrease) in provisions	21,207,795.63	3,849,160.40
Increase/(decrease) in deferred tax liabilities	(432,324.88)	(614,188.12)
Increase/(decrease) in other liabilities	256,018,376.17	16,540,635.62
Cash flow from operating activities before taxes	41 <mark>3,609,208.07</mark>	2,987,163,485.23
Income tax (paid) / refund (Net)	(173,026,098.26)	(84,908,514.78)
Net cash flow from operating activities (A)	240,583,109.81	2,902,254,970.45
B. Cash flow from investing activities:		
Purchase of Property plant & equipment	(11,962,601.00)	(21,411,959.77)
Purchase of Intangible asset	-	(295,500.00)
Proceeds from sale/discard of property and equipment	-	-
(Investment in)/proceeds from investment securities	(3,104,375,241.23)	(1,731,132,225.26)
Net cash used in investing activities (B)	(3,116,337,842.23)	(1,752,839,685.03)

C. Cash flow from financing activities:				
Dividend paid		(126	5,003,033.00)	S. E.
Proceeds / (repayment) of borr debt securities	rowings/	16	9,087,756.89	270,847,725.89
Proceeds from issue of equity r shares	rights	1,42	8,052,572.00	- ( )
Net cash flow from/(used in) financing ac	ctivities (C)	1,47	1,137, <mark>295.</mark> 89	270,847,725.89
Net increase/(decrease) in cash and ca equivalents ( A+B+C )	ash	(1,404	1,617,436.53)	1,420,263,011.31
Cash and cash equivalents at the begin	nning of the			
year		5,85	8,327,098.62	4,438,064,087.31
Cash and cash equivalents at the end	l of the year	4,45	3,709,662.09	5,858,327,098.62

For Raj Kumar Kothari & Co.

**Chartered Accountants** 

Firm Registration Number: 320166E

Partner

(Vijay Kumar) Chief Executive Officer

(Director)

UK PN

Membership No: 055208

Place:Thimphu, Bhutan

Date: 18.03.2024 Aum Sangay Om (Chairperson)



	<b>ૺ</b> ઌૡ૽૿ૡૢૺૡ૽ૺૹ૽૽ૹ૽૽ૢ૽ઌૢ૽ૢ૽૽૽ૢૼ			؞ڿٷڞ <del>ٷ</del> ٷٷ؞		<b>\$</b>	~6333 <del>0</del>	<b>BBB0</b>			ĸĠĠ <mark>Ġ</mark> ĠĠĠ		~* <u>\$</u> \$\$	go.
,			n. <b>709</b> 856	374	40)	- ' ' ' ' '	305	13)	14)	5	511			
1	\&\	Equity	8,416,7 4,279,8	,034,3	,840,8			,040,7	436,5	, , , ,	8,398,	<b>₹</b> _		

				1				5- ) 4
	35	Statement of c	I hanges in e Attribut	Druk PNB Bank Ltd.  changes in equity for the year ended 31st December 2023  Attributable to owners of the Bank	1. ended 31st Dec he Bank	ember 2023		) <sup>'</sup> ?
	Share Capital	Share Premium	Statutory Reserve	Retained Earnings Fo	Foreign Fluctuation Reserve	Assets Pending (Foreclosure Reserve	Other Comprehensive Income/(loss)	Total Equity
Ralance at 1 Ianuary 2023	840 020 220	840 020 220 153 150 800	405 218 ME	546 299 268	988 688 29	662	480)	All figures in Nu.
Profit for the period	-	-	-	544,279,856	-	~	-	544,279,856
Issue of share capital	840,020,220	840,020,220 588,014,154	•	Ş	•	2		1,428,034,374
Share-based payments Dividends naid				- (126,003,033)				- (126 003 033)
Transfer to retained earnings		,		(000,000,021)	•			-
Transfer from Other Comprehensive				Á			(0/8 0/8 0/2)	(00 840 840)
niconie Prior Period Adjustments		1 1					-	(0.0.0.0.0.0.0.0.0.0.0.0.0.0.0.0.0.0.0.
Transfer to Foreign Fluctuation Reserve	•	•		(5,473,837)	5.473,837	1	1	•
	1	1	272,139,928	(272,139,928)		1		
2023	1,680,040,440	741,164,954	877,357,943	686,962,326	69,363,723	- 25 040 00	(21,002,320)	4,033,887,066
Datatice at 1 January 2022  Profit for the period	040,0002,022	000,001,001	331,032,069	<b>466,103,337</b> 214,341,305	500,057,05	C1/0#0,02	¥60,672,¥	2,113,940,697
Issue of share capital	•	ı	•	-	1			-
Share-based payments	1	1	1	•	1	1	•	•
Dividends paid	1	1	1	•	1		•	
Transfer from Other Commedencine	•	1	•	ı	1	(20,040,713)		(20,040,713)
income	'	1	•	•	1	1	(4,436,514)	(4,436,514)
Prior period adjustments	•	ı	•	(95,406,464)	1	•	. 1	(95,406,464)
Transfer foreign fluctuation Reserve	1	1	1	(7,153,803)	7,153,803	1	•	1
Transfer to General Reserve	1	1	53,585,326	(53,585,326)	1	•	1	1
Balance at 31 December 2022	840,002,022	840,002,022 153,150,800	605,218,015	546,299,268	63,889,886	•	(161,480)	2,208,398,511
For Raj Kumar Kothari & Co.				Fo	r and on behalf	For and on behalf of the Board of Directors	irectors	
Citatiered Accountains Firm Registration Number: 320166F								k
								3
Partner (QUYDWAA)	_					(Vijay Kumar)		(Director)
Membership No: 055208	ms				<b>4</b> 5	Chief Executive Officer		
Place:Thimphu, Bhutan				Ą	Aum Sangay Om			
Date:					(Citaliperson)			

#### NOTES TO FINANCIAL STATEMENTS FOR THE YEAR ENDED 31.12.2023

#### 1. CORPORATE INFORMATION

Druk PNB Bank Limited (the Bank) provides Commercial Banking services in various parts of the Kingdom of Bhutan. It is a Licensed Commercial Bank under the Financial Institutions' Act of Bhutan 2011. Druk PNB Bank Limited is a joint venture bank with 51% shareholding by Punjab National Bank, India. It is incorporated and domiciled in the Kingdom of Bhutan. Its registered office is at P.O. Box 502, Head Office, Norzin Lam, Thimphu, Bhutan.

The financial statements for the year ended 31<sup>st</sup> December 2023 were authorized for issue in accordance with a 11<sup>th</sup> Resolution of the 61<sup>st</sup> Board of Directors meeting on 13.03.2024 held in Thimphu, Bhutan.

#### i. BASIS OF PREPARATION

The financial statements have been prepared on a historical cost basis, except for available-for sale investments and Land & Buildings. The financial statements are presented in Bhutan Ngultrum rounded (Nu.)

## ii. Statement of compliance

The financial statements of the Bank have been prepared in accordance with Bhutanese Accounting Standards (BAS).

#### iii. Presentation of financial statements

The Bank presents its statement of financial position in order of liquidity. Financial assets and financial liabilities are offset and the net amount reported in the statement of financial position only when there is a legally enforceable right to offset the recognised amounts and there is an intention to settle on a net basis, or to realize the assets and settle the liability simultaneously. Income and expenses are not offset in the income statement unless required or permitted by any accounting standard or interpretation, and as specifically disclosed in the accounting policies of the Bank.

#### iv. Basis of Financial Statements

The financial statements comprise of financial statements of the Bank for the year ended 31 December 2023, which was authorized for issue by at the 11<sup>th</sup> Resolution of the 61<sup>st</sup> Board of Directors meeting on 13.03.2024 held in Thimphu, Bhutan.

## 2. SIGNIFICANT ACCOUNTING JUDGEMENTS, ESTIMATES AND ASSUMPTIONS

The preparation of the Bank's financial statements requires management to make judgements, estimates and assumptions that affect the reported amount of revenues, expenses, assets and liabilities, and the accompanying disclosures, as well as the disclosure of contingent liabilities. Uncertainty about these assumptions and estimates could result in outcomes that require a material adjustment to the carrying amount of assets or liabilities affected in future periods.

## i. Judgments

In the process of applying the Bank's accounting policies, management has made the following judgments, which have the most significant effect on the amounts recognized in the financial statements:

### ii. Estimates and assumptions

The key assumptions concerning the future and other key sources of estimation uncertainty at the reporting date, that have a significant risk of causing a material adjustment to the carrying amounts of assets and liabilities within the next financial year, are described below. The Bank based its assumptions and estimates on parameters available when the financial statements were prepared. Existing circumstances and assumptions about future developments, however, may change due to market changes or circumstances beyond the control of the Bank. Such changes are reflected in the assumptions when they occur.

## iii. Going concern

The Bank's management has made an assessment of its ability to continue as a going concern and is satisfied that it has the resources to continue in business for the foreseeable future. Furthermore, management is not aware of any material uncertainties that may cast significant doubt upon the Bank's ability to continue as a going concern. Therefore, the financial statements continue to be prepared on the going concern basis.

#### iv. Fair value of financial instruments

Where the fair values of financial assets and financial liabilities recorded on the statement of financial position cannot be derived from active markets, they are determined using a variety of valuation techniques that include the use of mathematical models. The inputs to these models are derived from observable market data where possible, but if this is not available, judgement is required to establish fair values. The judgements include considerations of liquidity and model inputs such as volatility for discount rates, income earning potential and etc.

For the purpose of valuing the quoted equity, Bank used the Dividend Growth Model and in certain circumstances, the growth was anticipated to be in line with the GDP growth/Business sector of the economy.

## v. Impairment losses on loans and advances

The Bank reviews its individually significant loans and advances at each statement-of-financial position date to assess whether an impairment loss should be recorded in the income statement. In particular, management's judgment is required in the estimation of the amount and timing of future cash flows when determining the impairment loss. These estimates are based on assumptions about a number of factors and actual results may differ, resulting in future changes to the allowance.

Loans and advances that have been assessed individually (and found not to be impaired) are assessed together with all individually insignificant loans and advances in Banks of assets with similar risk characteristics. This is to determine whether provision should be made due to incurred loss events for which there is objective evidence, but the effects of which are not yet evident. The collective assessment takes account of data from the loan portfolio (such as levels of arrears, loan type, etc.) and judgement on the effect of economic and market conditions.

## vi. Impairment of available-for-sale investments

The Bank reviews its equity securities classified as available-for-sale investments at each reporting date to assess whether they are impaired. This requires similar judgement as applied to the individual assessment of loans and advances.

The Bank also records impairment charges on available-for-sale equity investments when there has been a significant or prolonged decline in the fair value below their cost. The determination of what is 'significant' or 'prolonged' requires judgement. In making this judgement, the Bank evaluates, among other factors, historical share price movements and duration and extent to which the fair value of an investment is less than its cost.

## 2.1. Analysis of Financial Instruments by Measurement Basis

Financial instruments are measured on an ongoing basis either at fair value or at amortised cost. The summary of Significant Accounting Policies describes how each category of financial instruments is measured and how income and expenses, including fair value gains and losses, are recognized.

#### 2.2. ADOPTION OF BAS PHASE III

The Bank has prepared financial statements which comply with BAS applicable for period ending 31st December 2023 making comparisons between local GAAP and BAS.

#### 2.3. SUMMARY OF SIGNIFCANT ACCOUNTING POLCIES

### i. Foreign currency translation

The financial statements are presented in Bhutan Ngultrum (Nu) which is the functional currency of the Bank.

#### ii. Transactions and balances

Transactions in foreign currencies are initially recorded at the spot rate of exchange ruling at the date of the transaction.

Monetary assets and liabilities denominated in foreign currencies are retranslated at the spot rate of exchange at the reporting date. All differences arising on non-trading activities are taken to other operating income in the income statement.

Non-monetary items that are measured in terms of historical cost in a foreign currency are translated using the spot exchange rates as at the date of recognition. Non-monetary items measured at fair value in a foreign currency are translated using the spot exchange rates at the date when the fair value was determined.

#### iii. Fair value of Financial Instruments

The following is a description of how fair values are determined for financial instruments that are recorded at fair value using valuation techniques. These incorporate the Bank's estimate of assumptions that a market participant would make when valuing the instruments. Financial Investments available for sale financial assets (primarily consist of quoted equities and Government debt securities) are valued using valuation techniques or pricing models. These assets are valued using models that use observable data.

Trading assets and other assets measured at fair value are the Government debt securities and quoted equities. Government debt securities and quoted equities the Bank uses quoted market prices in the active market as at the reporting date.

## iv. Financial instruments-initial recognition and subsequent

## a. Date of recognition

All financial assets and liabilities are initially recognized on the trade date, i.e., the date

that the Bank becomes a party to the contractual provisions of the instrument. This includes regular way trades: purchases or sales of financial assets that require delivery of assets within the time frame generally established by regulation or convention in the market place i.e Refundable Deposits/Staff Loans.

#### b. Initial measurement of financial instruments

The classification of financial instruments at initial recognition depends on their purpose and characteristics and the management's intention in acquiring them. All financial instruments are measured initially at their fair value plus transaction costs, except in the case of financial assets and financial liabilities recorded at fair value through profit or loss.

## c. Financial assets or financial liabilities held for trading

Currently the Bank does not have any Financial Assets classified as held for trading.

## d. Financial assets and financial liabilities designated at fair value through profit or loss

Financial assets and financial liabilities classified in this category are those that have been designated by management upon initial recognition. Management may only designate an instrument at fair value through profit or loss upon initial recognition when the following criteria are met, and designation is determined on an instrument-by-instrument basis.

Financial assets and financial liabilities at fair value through profit or loss are recorded in the statement of financial position at fair value. Changes in fair value are recorded in Net gain or loss on financial assets and liabilities designated at fair value through profit or loss. Interest earned or incurred is accrued in Interest income or Interest expense, respectively, using the effective interest rate (EIR), while dividend income is recorded in other operating income when the right to the payment has been established.

Currently the Bank does not have any Financial Instruments designated as Fair Value through Profit or Loss.

## e. 'Day 1' profit or loss

When the transaction price differs from the fair value of other observable current market transactions in the same instrument, or based on a valuation technique whose variables include only data from observable markets, the Bank immediately recognizes the difference between the transaction price and fair value (a Day 1 profit or loss) in Net trading income. In cases where fair value is determined using data which is not observable, the difference between the transaction price and model value is only recognised in the income statement when the inputs become observable, or when the



instrument is derecognised.

#### f. Available-for-sale financial investments

Available-for-sale investments include equity securities. Equity investments classified as available-for sale are those which are neither classified as held for trading nor designated at fair value through profit or loss.

After initial measurement, available-for-sale financial investments are subsequently measured at fair value. Unrealized gains and losses are recognized directly in equity (Other comprehensive income) in the Available-for sale reserve. When the investment is disposed of, the cumulative gain or loss previously recognized in equity is recognized in the income statement in other operating income. Where the Bank holds more than one investment in the same security, they are deemed to be disposed of on a first-in first-out basis. Dividends earned whilst holding available-for-sale financial investments are recognized in the income statement as other operating income when the right of the payment has been established. The losses arising from impairment of such investments are recognized in the income statement in 'Impairment losses on financial investments' and removed from the Available for-sale reserve. Currently, Druk PNB Bank Limited has no financial investments available-for-sale.

## g. Held-to-maturity financial investments

Held-to-maturity financial investments are non-derivative financial assets with fixed or determinable payments and fixed maturities, which the Bank has the intention and ability to hold to maturity. After initial measurement, held to maturity financial investments are subsequently measured at amortized cost using the Effective Interest Rate (EIR) less impairment. Amortized cost is calculated by taking into account any discount or premium on acquisition and fees that are an integral part of the Effective Interest Rate (EIR). The amortization is included in Interest and similar income in the income statement. The losses arising from impairment of such investments are recognized in the income statement line Credit loss expense.

If the Bank were to sell or reclassify more than an insignificant amount of held to maturity investments before maturity (other than in certain specific circumstances), the entire category would be tainted and would have to be reclassified as available-for-sale. Furthermore, the Bank would be prohibited from classifying any financial asset as held to maturity during the following two years.

#### h. Due from banks and loans and advances to customers

Due from banks and Loans and advances to customers include non-derivative financial assets with fixed or determinable payments that are not quoted in an active market,

other than:

- Those that the Bank intends to sell immediately or in the near term and those
  that the Bank, upon initial recognition, designates as at fair value through profit
  or loss
- Those that the Bank, upon initial recognition, designates as available-for-sale
- Those for which the Bank may not recover substantially all of its initial investment, other than because of credit deterioration.

After initial measurement, amounts due from banks and Loans and advances to customers are subsequently measured at amortized cost using the Effective Interest Rate (EIR), less allowance for impairment. Amortized cost is calculated by taking into account any discount or premium on acquisition and fees and costs that are an integral part of the Effective Interest Rate (EIR). The amortization is included in Interest and similar income in the income statement. The losses arising from impairment are recognized in the income statement in Credit loss expense.

#### i. Debt issued and other borrowed funds

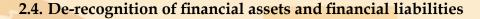
Financial instruments issued by the Bank that are not designated at fair value through profit or loss, are classified as liabilities under Debt issued and other borrowed funds, where the substance of the contractual arrangement results in the Bank having an obligation either to deliver cash or another financial asset to the holder, or to satisfy the obligation other than by the exchange of a fixed amount of cash or another financial asset for a fixed number of own equity shares.

After initial measurement, debt issued and other borrowings are subsequently measured at amortised cost using the Effective Interest Rate (EIR). Amortised cost is calculated by taking into account any discount or premium on the issue and costs that are an integral part of the Effective Interest Rate (EIR).

## j. Reclassification of financial assets

The Bank is permitted to reclassify, in certain circumstances, non-derivative financial assets out of the held-for-trading category and into the available-for-sale, loans and receivables, or held-to maturity categories. From this date, it was also permitted to reclassify, in certain circumstances, financial instruments out of the available-for-sale category and into the loans and receivables category.

Reclassifications are recorded at fair value at the date of reclassification, which becomes the new amortized cost.



### i. Financial asset

A financial asset (or, where applicable a part of a financial asset or part of a Bank of similar financial assets) is derecognised when:

The rights to receive cash flows from the asset have expired

The Bank has transferred its rights to receive cash flows from the asset or has assumed an obligation to pay the received cash flows in full without material delay to a third party under a 'pass-through' arrangement; and either:

- The Bank has transferred substantially all the risks and rewards of the asset.
- The Bank has neither transferred nor retained substantially all the risks and rewards of the asset, but has transferred control of the asset

When the Bank has transferred its rights to receive cash flows from an asset or has entered into a pass-through arrangement, and has neither transferred nor retained substantially all of the risks and rewards of the asset nor transferred control of the asset, the asset is recognised to the extent of the Bank's continuing involvement in the asset. In that case, the Bank also recognizes an associated liability. The transferred asset and the associated liability are measured on a basis that reflects the rights and obligations that the Bank has retained.

Continuing involvement that takes the form of a guarantee over the transferred asset is measured at the lower of the original carrying amount of the asset and the maximum amount of consideration that the Bank could be required to repay. The difference between the carrying value of the original financial Asset and the consideration received is recognised in profit or loss.

### (ii) Financial liabilities

A financial liability is derecognized when the obligation under the liability is discharged or cancelled or expires. Where an existing financial liability is replaced by another from the same lender on substantially different terms, or the terms of an existing liability are substantially modified, such an exchange or modification is treated as a de-recognition of the original liability and the recognition of a new liability. The difference between the carrying value of the original financial liability and the consideration paid is recognized in profit or loss.

### 2.5. Determination of fair value

The fair value for financial instruments traded in active markets at the reporting date is based on their quoted market price or dealer price quotations (bid price for long

positions and ask price for short positions), without any deduction for transaction costs.

For all other financial instruments not traded in an active market, the fair value is determined by using the dividend growth model (i.e. quoted equity in Royal Security Exchange of Bhutan).

An Active Market is defined as a market in which transactions for the asset or liability take place with sufficient frequency and volume to provide pricing information on an ongoing basis.

### 2.6.Impairment of financial assets

The adoption of BFRS 9 (IFRS 9) has fundamentally changed the Bank's accounting for loan loss impairments by replacing BAS 39's incurred loss approach with a forward-looking expected credit loss (ECL) approach. BFRS 9/IFRS 9 requires the Bank to record an allowance for ECLs for all loans. The allowance is based on the ECLs associated with the probability of default in the next twelve months unless there has been a significant increase in credit risk since origination.

Movement of impairment loss allowance	31st December, 2023
Opening balance	338,185,456.81
Addition- Current year provision	14,727,277.44
Closing Balance	352,912,734.25

### (i) Financial assets carried at amortised cost

For financial assets carried at amortised cost (such as amounts due from banks and loans and advances to customers), the Bank first assesses individually whether objective evidence of impairment exists for financial assets that are individually significant, or collectively for financial assets that are not individually significant. If the Bank determines that no objective evidence of impairment exists for an individually assessed financial asset, it includes the asset in a Bank of financial assets with similar credit risk characteristics and collectively assesses them for impairment. Assets that are individually assessed for impairment and for which an impairment loss is, or continues to be, recognised are not included in a collective assessment of impairment.

If there is objective evidence that an impairment loss has been incurred, the amount of the loss is measured as the difference between the assets' carrying amount and the present value of estimated future cash flows (excluding future expected credit losses that have not yet been incurred). The carrying amount of the asset is reduced through the use of an allowance account and the amount of the loss is recognised in the income statement.

The interest income is recorded as part of Interest and similar income.

Loans together with the associated allowance are written off when there is no realistic prospect of future recovery and all collateral has been realised or has been transferred to the Bank. If, in a subsequent year, the amount of the estimated impairment loss increases or decreases because of an event occurring after the impairment was recognised, the previously recognised impairment loss is increased or reduced by adjusting the allowance account. If a future write–off is later recovered, the recovery is credited to the 'Credit loss expense'.

The present value of the estimated future cash flows is discounted at the financial asset's original Effective Interest Rate (EIR). If the Bank has reclassified trading assets to loans and advances, the discount rate for measuring any impairment loss is the new Effective Interest Rate (EIR) determined at the reclassification date. The calculation of the present value of the estimated future cash flows of a collateralised financial asset reflects the cash flows that may result from foreclosure less costs for obtaining and selling the collateral, whether or not foreclosure is probable.

Future cash flows on a Bank of financial assets that are collectively evaluated for impairment are estimated on the basis of historical loss experience for assets with credit risk characteristics similar to those in the Bank.

Historical loss experience is adjusted on the basis of current observable data to reflect the effects of current conditions on which the historical loss experience is based and to remove the effects of conditions in the historical period that do not exist currently.

### (ii) Available-for-sale financial investments

For available-for-sale financial investments, the Bank assesses at each reporting date whether there is objective evidence that an investment is impaired.

In the case of equity investments classified as available-for-sale, objective evidence would also include a 'significant' or 'prolonged' decline in the fair value of the investment below its cost. Where there is evidence of impairment, the cumulative loss measured as the difference between the acquisition cost and the current fair value, less any impairment loss on that investment previously recognised in the income statement – is removed from equity and recognised in the income statement. Impairment losses on equity investments are not reversed through the income statement; increases in the fair value after impairment are recognised in other comprehensive income.

### (iii) Renegotiated loans

Where possible, the Bank seeks to restructure loans rather than to take possession of collateral. This may involve extending the payment arrangements and the agreement of

new loan conditions. Once the terms have been renegotiated, any impairment is measured using the original Effective Interest Rate (EIR) as calculated before the modification of terms and the loan is no longer considered past due. Management continually reviews renegotiated loans to ensure that all criteria are met and that future payments are likely to occur. The loans continue to be subject to an individual or collective impairment assessment, calculated using the loan's original Effective Interest Rate (EIR).

### (iv) Collateral valuation

The Bank seeks to use collateral, where possible, to mitigate its risks on financial assets. The fair value of collateral is generally assessed, at a minimum, at inception and as appropriate.

To the extent possible, the Bank uses active market data for valuing financial assets, held as collateral. Other financial assets which do not have a readily determinable market value are valued using models.

### (v) Collateral repossessed

The Bank's policy is to auction all repossessed collateral provided.

### 2.7. Offsetting financial instruments

Financial assets and financial liabilities are offset and the net amount reported in the Statement of financial position if, and only if, there is a currently enforceable legal right to offset the recognised amounts and there is an intention to settle on a net basis, or to realise the asset and settle the liability simultaneously. This is not generally the case with master netting agreements, therefore, the related assets and liabilities are presented gross in the Statement of financial position.

### 2.8.Leasing

The determination of whether an arrangement is a lease, or contains a lease, is based on the substance of the arrangement and requires an assessment of whether the fulfilment of the arrangement is dependent on the use of a specific asset or assets and the arrangement conveys a right to use the asset.

Bank as a lessee Leases that do not transfer to the Bank substantially all the risks and benefits incidental to ownership of the leased items are operating leases. Operating lease payments are recognised as an expense in the income statement on a straight-line basis over the lease term. Contingent rental payable is recognised as an expense in the period in which they are incurred.

As per the lease agreement, one of the clauses mentioned that the rent may be increased

every after two years in accordance with the Tenancy Act of Bhutan. However, the non-cancellable period/notification of vacation period is one year as per the agreement. Hence, the rent escalation and subsequent straight-lining of rental expense doesn't arise

### 2.9. Recognition of income and expenses

Revenue is recognised to the extent that it is probable that the economic benefits will flow to the Bank and the revenue can be reliably measured. The following specific recognition criteria must also be met before revenue is recognised.

### i. Interest and similar income and expense

Interest income on loans and advances is recognized on accrual basis except for nonperforming loans and advances, in respect of which the interest income, as per the guidelines issued by the Royal Monetary Authority of Bhutan is deferred and shown under the head "Interest Suspense Account" in the liabilities, and is taken to the Other Comprehensive Income on actual realization only.

For all financial instruments measured at amortised cost, interest bearing financial assets classified as available for-sale and financial instruments designated at fair value through profit or loss, interest income or expense is recorded using the Effective Interest Rate (EIR). Effective Interest Rate (EIR) is the rate that exactly discounts estimated future cash payments or receipts through the expected life or a shorter period, where appropriate, to the net carrying amount of the financial asset or financial liability. The calculation takes into account all contractual terms of the financial instrument (for example, prepayment options) and includes any fees or incremental costs that are directly attributable to the instrument and are an integral part of the EIR, but not future credit losses.

### ii. Fee and commission income

The Bank earns fee and commission income from a diverse range of services it provides to its customers.

Fee income can be divided into the following two categories:

### a. Fee income earned fr<mark>om services that</mark> are provided over a certain period of time

Fees earned for the provision of services over a period of time are accrued over that period. These fees include commission income and asset management, custody and other management and advisory fees.

### b. Fee income from providing transaction services

Fees arising from negotiating or participating in the negotiation of a transaction for a third party, such as the arrangement of the acquisition of shares or other securities or the purchase or sale of businesses, are recognised on completion of the underlying transaction. Fees or components of fees that are linked to a certain performance are recognised after fulfilling the corresponding criteria.

### iii. Dividend income

Revenue is recognised when the Bank's right to receive the payment is established, which is generally when the shareholders approve the dividend.

### iv. Net trading income

Results arising from trading activities include all gains and losses from changes in fair value and related interest income or expense and dividends for financial assets and financial liabilities held for trading.

### 2.10. Cash and cash equivalents

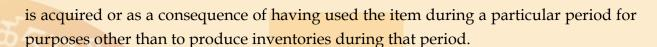
Cash and cash equivalents as referred to in the cash flow statement comprises cash on hand, non- restricted current accounts with central banks and amounts due from banks on demand or with an original maturity of three months or less.

### 2.11. Property and equipment

Property, plant and equipment are tangible items that are held for use in the production or supply of goods or services, for rental to others or for administrative purposes and are expected to be used during more than one period. The Bank applies the requirements of BAS 16 (Property, Plant and Equipment) in accounting for these assets.

The Bank applies the cost model to the entire class of freehold land and buildings. The cost of an item of property, plant and equipment is recognized as an asset if, and only if, it is probable that future economic benefits associated with the item will flow to the Company and the cost can be measured reliably.

Property, plant and equipment are initially recognized at cost. The cost of an item of property, plant and equipment comprises: (a) its purchase price, including import duties and non-refundable purchase taxes, after deducting trade discounts and rebates. (b) any costs directly attributable to bringing the asset to the location and condition necessary for it to be capable of operating in the manner intended by management. (c) the initial estimate of the costs of dismantling and removing the item and restoring the site on which it is located, the obligation for which an entity incurs either when the item



Examples of directly attributable costs are: (a) costs of employee benefits (as defined in BAS 19 Employee Benefits) arising directly from the construction or acquisition of the item of property, plant and equipment; (b) costs of site preparation; (c) initial delivery and handling costs; (d) installation and assembly costs; (e) costs of testing whether the asset is functioning properly, after deducting the net proceeds from selling any items produced while bringing the asset to that location and condition (such as samples produced when testing equipment); and (f) professional fees.

Subsequent to initial recognition, property, plant and equipment are stated at cost less accumulated depreciation and accumulated impairment losses, if any. Subsequent expenditures relating to property, plant and equipment is capitalized only when it is probable that future economic benefits associated with these will flow to the Company and the cost of the item can be measured reliably. Currently, the bank do not have high value assets which require revaluation at the end of reporting period that would have significant impact in the financial statements. Hence, revaluation of assets are not carried out at the end of the reporting period.

Subsequent costs are included in the asset's carrying amount or recognized as a separate asset, as appropriate, only when it is probable that future economic benefits associated with the item will flow to the Company and the cost of the item can be measured reliably. The carrying amount of the replaced part is derecognized. All other repairs and maintenance are charged to the Statement of Comprehensive Income during the financial period in which they are incurred.

Depreciation on property, plant and equipment is computed using the straight-line method over the estimated useful lives. Freehold land is not depreciated as it has an unlimited useful life whereas leasehold land is depreciated on a straight-line method over the primary term of the lease.

The Company has based on evaluation performed by the technical Department, established the estimated range of useful lives of assets for depreciating its property, plant and equipment as follows:

Asset Type	Useful Life
Machinery & Electrical Fittings	6.5 Years
Steel Items	20 Years
Wooden Articles	10 Years
Machinery & Electrical Goods	6.5 Years
Vehicle	6.5 Years
Computer Equipment	6.5 Years
Miscellaneous items	6.5 Years

Property and equipment is derecognised on disposal or when no future economic benefits are expected from its use. Any gain or loss arising on de-recognition of the asset (calculated as the difference between the net disposal proceeds and the carrying amount of the asset) is recognised in other operating income in the income statement in the year the asset is derecognized.

### 2.12. Impairment of non-financial assets

The Bank assesses at each reporting date whether there is an indication that an asset may be impaired. If any indication exists, or when annual impairment testing for an asset is required, the Bank estimates the asset's recoverable amount. An asset's recoverable amount is the higher of an asset's or CGU's fair value less costs to sell and its value in use. Where the carrying amount of an asset or CGU exceeds its recoverable amount, the asset is considered impaired and is written down to its recoverable amount.

### 2.13. Contingent Liabilities

In the ordinary course of business, the Bank gives financial guarantees, consisting of letters of credit, guarantees and acceptances. Financial guarantees are initially recognised in the financial statements (within 'other liabilities') at fair value, being the premium received. Subsequent to initial recognition, the Bank's liability under each guarantee is measured at the higher of the amount initially recognised less cumulative amortisation recognised in the income statement, and the best estimate of expenditure required to settle any financial obligation arising as a result of the guarantee.

Any increase in the liability relating to financial guarantees is recorded in the income statement in Credit loss expense. The premium received is recognised in the income statement in Net fees and commission income on a straight-line basis over the life of the guarantee.

The bank has issued a financial guarantee amounting to Nu. 2.88 billion as presented below:

Letter of Credit	29,494,491.27
Other Guarantees	2,854,617,188.74
	2,884,111,686.01



### 2.14. Provisions

Provisions are recognised when the Bank has a present obligation (legal or constructive) as a result of a past event, and it is probable that an outflow of resources embodying economic benefits will be required to settle the obligation and a reliable estimate can be made of the amount of the obligation. The expense relating to any provision is presented in the income statement net of any reimbursement.

### 2.15. Employee Benefits

The Bank measures the present value of the Pension obligation, which is a defined benefit plan using the Projected Unit Credit method (PUC) as required by BAS 19 Employee Benefits (in line with IFRS).

A valuation has been carried out at every year to ascertain the full liability under the Fund.

Recognition of Gains and Losses: The gains and losses occur when the actual plan experience differs from the assumed. The Bank recognizes the total gains and losses that arise in calculating the Bank's obligation in respect of the plan in Other Comprehensive Income during the period in which it occurs.

### 2.16. Dividends on ordinary shares

Dividends on ordinary shares are recognised as a liability and deducted from equity when they are approved by the Bank's shareholders. Dividends for the year that are approved after the reporting date are disclosed as an event after the reporting date.

### 2.17. Earnings Per share

The Bank presents basic and diluted EPS data for its ordinary shares. Basic EPS is calculated by dividing the profit or loss that is attributable to ordinary shareholders of the Bank by the weighted-average number of ordinary shares outstanding during the period. Diluted EPS is determined by adjusting the profit or loss that is attributable to ordinary shareholders and the weighted average number of ordinary shares outstanding for the effects of all dilutive potential ordinary shares.

### 2.18. Operating Segment

An Operating Segment is a component of the Bank that engages in busines activities from which it may earn revenues and incur expenses, whose operating results are regularly reviewed by the Chief Operating decision maker to make decisions about resources to be allocated to the segment and assess its performance and for which discrete financial information is available. Operating segments have been identified based on the information available with the bank and are reported separately.

The segment is based on the type of clients to whom the bank provides services, viz., corporate and retail segments. The corporate segment includes such as government corporations, public corporations, commercial banks, non-bank financial institutes and private limited companies. Whereas retail segment includes unincorporated business and individuals.

All the loans & advances and deposits are categorized under these two segments based on the loan and deposit facilities as presented below:

		· • · · · · · · · · · · · · · · · · · ·		
		nt Year: 2023		
Particulars	Retail Segment	Corporate Segment	Unallocated	Total
1. SEGMENT REVENUE (external revenue)	1,673,557, <mark>432.9</mark> 3		21,895,3 <mark>46.17</mark>	2,177,415,646.45
(concernation to vertice)				
2. SEGMENT RESULTS	1,144,914, <mark>645.9</mark> 5	(91,747,729.89)	21,895,346.17	1,075,062,262.23
3. Other expenses			781,330.20	781,330.20
			20	
4. OPERATING PROFIT (2-3)	1,144,914, <mark>645.9</mark> 5	(91,747,729.89)	21,114,015.97	1,074,280,932.03
(2 3)				
Other Information			0)—	~ #
5. Segment assets	15,239,457,382.19	4,388,766,368.13	11,549,634,189.07	31,177,857,939.39
6. Segment liabilities	12,073,335, <mark>596.39</mark>	13,102,610,583.66	1,968,024,693.20	27,143,970,873.25
	Previo	us Year : 2022		
Particulars	Retail Segment	Corporate Segment	Unallocated	Total
1. SEGMENT REVENUE	1,265,699,093.48		28,615,213.84	1,667,091,646.84
(external revenue)	, , ,	, ,		, , ,
2. SEGMENT RESULTS	623,692,178.80	77,506,651.10	28,615,213.84	729,814,043.74
		,,		
3. Other expenses	_	-	905,893.84	905,893.84
-				1
4. OPERATING PROFIT (2-3)	623,692,178.80	77,506,651.10	27,709,320.00	728,908,149.90
Other Information				
5. Segment assets	12,942,328,496.7	3,811,811,835.13	9,545,104,743.67	26,299,245,075.53

### 2.19. Standards issued but not yet effective

The standards and interpretations that are issued, but not yet effective, up to the date of issuance of the Bank's financial statements are disclosed below. The Bank intends to adopt these standards, if applicable, when they become effective.

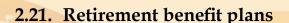
15,483,980,049.70 7,121,364,808.34

1,485,501,706.21 24,090,846,564.25

### 2.20. BFRS 9 Financial Instruments

6. Segment liabilities

BFRS 9, as issued by the Accounting & Auditing Standards Board of Bhutan (AASBB), applies to the classification and measurement of financial assets and liabilities as defined in BAS 39. The bank has adopted the "expected credit loss model" of IFRS 9 from 31st December 2022 from the "incurred loss model" BAS 39 for Impairment until the AAASBB issues the new set of standards.



A defined benefit plan defines, an amount of benefit that an employee is entitled to receive on (a) retirement/resignation or (b) on superannuation or (c) on death or disablement due to accident or disease as per the terms and conditions specified in the service rule of the bank. The benefit is dependent on factors such as age, number of years served and last drawn basic pay.

As required under BAS 19, valuation of scheme benefits is done using projected Unit Credit Method. Under this method, only benefits accrued till the date of valuation (i.e. based on service till date of valuation) is to be considered for valuation. Present value of Defined Benefit Obligation is calculated by projecting future salaries, exits due to death, resignation and other decrements (if any) and benefit payments made during each year till the time of retirement of each active member, using assumed rates of salary escalation, mortality and employee turnover rates. The expected benefit payments are then discounted back from the expected future date of payment to the date of valuation using the assumed discount rate.

BAS 19 also requires that "Service Cost" be calculated separately in respect of the benefit accrued during the current period. Service Cost is calculated using the same method as described above.

The retirement benefit asset is recorded as separate line item in Statement of Financial Position.

### 2.21.1 Gratuity

### 1. Discount rate



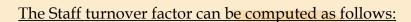
BAS 19 highlights that the rate used to discount post-employment benefit obligations shall be determined by reference to market yields as the end of the reporting period on high quality corporate bonds. In countries where there is no deep market in such bonds, the market yields on government bonds shall be used. In this valuation the discount rate of 9.5 % is being used.

### 2. Salary increment rate

The increment rate has been calculated based on the data given and the rate was arrived at 11%.

### 3. Employee turnover rate

The employee turnover rate was calculated as follows:



Number of employees whose service is terminated during the year Average number of staff employed by the entity

The turnover rate is being arrived at 6% based on the data given.

### (I) Defined Contribution Plans

The Company makes contributions towards social security schemes to a defined contribution retirement benefit plan for qualifying employees. Under the plan, the Company is required to contribute a specified percentage of payroll cost to the retirement benefit plan to fund the benefits.

The Company recognised Nu. 4,621,658.84 (31 December 2022: Nu 4,345,939.44) for social security contributions in the Statement of Profit and Loss.

The contributions payable to these plans by the Company are at rates specified in the rules of the schemes.

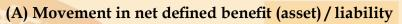
### (II) Defined Benefit Plan:

The Company makes contributions to the following defined benefit plan along with its brief summary:

- (a) Gratuity Plan (Unfunded): The scheme provides for payment on retirement/resignation/death while in service with vesting period of 5 years of service.
- **(b) Earned Leave**: The scheme provides for payment on retirement/resignation/death while in service with no vesting period of service having maximum benefit of 90 days per employee.
- (c) Travel Allowance: The scheme provides for payment on retirement/resignation/ death while in service with vesting period of 15 years of service for resignation and no vesting period for others.

The most recent actuarial valuation of plan assets and the present value of the defined benefit obligation were carried out as at 31 December 2023. The present value of the defined benefit obligations and the related current service cost and past service cost, were measured using the Projected Unit Credit Method.

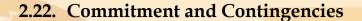




(a) Gratuity Plan (Unfunded)

Particulars	31st December, 2023	31st December, 2022
Opening Balance	24,592,686.84	16,175,391.00
Included in statement of profit and lo	<u>ss</u>	
Current Service Cost	3,057,985.00	3,022,925.47
Past Service Cost	-	-
Interest Cost	1,210,225.90	1,447,787.24
	<b>4,</b> 268,210.90	4,470,712.71
Actuarial (gain) or losses due to experadjustment		5,817,633.13
Actuarial (gain) or losses due to chang financial assumptions		-
Actuarial (gain) or losses due to change demographic assumptions	ge in	-
	<b>21,</b> 320,925.44	5,817,633.13
Others Benefits paid by the plan	_	_
Benefits paid by the employer	(23,706,933.01)	(1,871,050.00)
belieffs paid by the employer	(23,706,933.01)	(1,871,050.00)
Closing Balance	26,474,890.17	24,592,686.84
Current portion	3,361,447.43	2,198,129.10
Non-current portion	23,113,442.74	22,394,557.41
Total	<mark>26,</mark> 474,890.17	24,592,686.51
(b) Earned Leave		
Particulars	31st December, 2023	31st December, 2022
Opening Balance	<b>4</b> ,584,531.58	3,538,564.00
Included in statement of profit and lo	<u>ss</u>	
Current Service Cost	1,409,755.07	1,045,967.58
Past Service Cost	-	_
Interest Cost	146,456.29	27,988.58
Actuarial (gain) or losses due to expen	rience 5,939,315.95	6,459,905.66
adjustment	0,737,313.73	0,407,700.00
Actuarial (gain) or losses due to change	ge in	
financial assumptions	-	-
Actuarial (gain) or losses due to change	re in	_
demographic assumptions	7,495,527.31	7,533,861.82
Benefits paid by the plan	(======================================	-
Benefits paid by the employer	(6,085,772.24)	(6,487,894.24)

-		6,085,772.24)	(6,487,894.24)
Closing Balance		5,994,286.65	4,584,531.58
Current portion		570,812.36	429,871.82
Non-current portion		5,423,474 <mark>.2</mark> 9	4,154,659.76
Total		5,994,2 <mark>86.65</mark>	4,584,531.58
(c) Transfer Allowance		<i>E</i>	
Particulars	318	st December, 2023	31st December, 2022
Opening Balance		1,020,311.62	752,549.75
<u>Included in statement of profit and loss</u>			
Current Service Cost		153,918.77	277,046.39
Past Service Cost		<i>y</i>	A (67)-
Interest Cost		96,929.60	71,492.23
		250,848.37	348,538.62
<u>Included in Other Comprehensive</u> <u>Income</u>			
Actuarial (gain) or losses due to experience adjustment		6,402,226.93	(80,776.75)
Actuarial (gain) or losses due to change in			
financial assumptions			
Actuarial (gain) or losses due to change in demographic assumptions		-	_
demographic assumptions		6,402,226.93	(80,776.75)
Others			"UV -
Benefits paid by the plan			~ \ \ \ \ \ \ \ \ \ \ \ \ \ \ \ \ \ \ \
Benefits paid by the employer		6,512,808.72)	
_		(6,512,808.72)	-
Closing Balance		1,160,578.20	1,020,311.62
		, 11,1	72 272
Current portion		224,413.52	191,281.42
Non-current portion		936,164.68	829,030.20
Total		1,160,578.20	1,020,311.62
(B) Acturial assumptions		1,100,370.20	1,020,311.02
Particulars	318	st December, 2023	31st December, 2022
Discount rate Salary escalation rate		9.50% 11.00%	9.50% 11.00%
	1	.00% of IALM	100% of IALM
Mortality rate	1	(2012-14)	(2012-14)
Employee turnover rate		6.00%	6.00%
1			



To meet the financial needs of customers in the ordinary course of business, the Bank enters into various irrevocable commitments and incurs certain contingent liabilities. These consist of financial guarantees, letters of credit and other undrawn commitments to lend. Even though these obligations may not be recognised on the Statement of Financial Position, they do contain credit risk and are therefore part of the overall risk of the Bank. Letters of credit & guarantees (including standby letters of credit) commit the Bank to make payments on behalf of customers in the event of a specific act, generally related to the import or export of goods. Guarantees and standby letters of credit carry a similar credit risk to loans. No material losses are anticipated as a result of these commitments and contingencies.

### 3. Income Tax

The income tax expense or credit for the period is the tax payable on the current period's taxable income based on the applicable income tax rate adjusted by changes in deferred tax assets and liabilities attributable to temporary differences and to unused tax losses.

The current income tax charge is calculated on the basis of the tax law enacted in the country where the Bank and its associates operate and generate taxable income. Management periodically evaluates positions taken in tax returns with respect to situations in which applicable tax regulation is subject to interpretation. It establishes provisions where appropriate on the basis of amounts expected to be paid to the tax authorities. Deferred income tax is provided in full, using the liability method, on temporary differences arising between the tax bases of assets and liabilities and their carrying amounts in the consolidated financial statements. Deferred income tax is determined using tax rates (and laws) that have been enacted or substantially enacted by the end of the reporting period and are expected to apply when the related deferred income tax asset is realized or the deferred income tax liability is settled.

The deferred tax liability in relation to investment property that is measured at fair value is determined assuming the property will be recovered entirely through sale. Deferred tax assets are recognized only if it is probable that future taxable amounts will be available to utilize those temporary differences and losses.

Deferred tax assets and liabilities are offset when there is a legally enforceable right to offset current tax assets and liabilities and when the deferred tax balances relate to the same taxation authority. Current tax assets and tax liabilities are offset where the entity has a legally enforceable right to offset and intends either to settle on a net basis, or to realize the asset and settle the liability simultaneously. Current and deferred tax is recognized in profit or loss, except to the extent that it relates to items recognized in

other comprehensive income or directly in equity. In this case, the tax is also recognized

1	J 1 J	•	U
in other comprehensive income or d	irectly in equity	as presented belo	w:
A. Amounts recognised in profit or lo	)SS		
		31st December, 2023	31st December, 2022
Current tax expense			2
Current year		179,540,7 <mark>2</mark> 0.02	75,019,504.78
Changes in estimates related to prior ye	ears	. (4	-
		179,54 <mark>0,720.02</mark>	75,019,504.78
Deferred tax expense/(income)			
Creation of new deferred tax income		(6,514,621.76)	11,367,847.88
Creation of new deferred tax expense		N/ 9	(1,478,837.89)
1		(6,514,621.76)	9,889,009.99
Total income tax expense		173,026,098.26	84,908,514.78
* There are no temporary differences b	etween the carryi	ing amount of an as	set or liability in
the balance sheet and its tax base. The			
the current year.	201010, 0011101 1000	Series de dicierra de	/ 15 1111111111111111111111111111111111
the current year.			100
B. Amounts recognised in OCI			
		31st December, 2023	31st December, 2022
Remeasurements of defined benefit lia	bility (asset)	(6,930,788.09)	(1,434,214.10)
Equity investments at FVOCI – net cha	ange in fair value	(16,158.55)	(44,623.79)
Total		(6,946,946.65)	(1,478,837.89)

### C. Reconciliation of effective tax rate

	31st December, 2023	31st December, 2022
Profit before tax	717,305,954.06	299,249,819.57
Other comprehensive Income before tax	(27,787,786.58)	(5,915,351.56)
Tax using the Bank's domestic tax rate @25% (PY:25%)	172,379,541.87	73,333,617.00
Add: deferred tax created on OCI	6,946,946.65	-
Less/Add: deferred tax created on provision for		
employee benefits	(6,514,621.76)	11,574,897.78
Add: Miscellaneous items	214,231.50	-
Income tax expense	173,026,098.26	84,908,514.78

### D. Movement in deferred tax balances

	31st December, 2023	31st December, 2022
Deferred tax Liabilities:		
Opening Balance	432,324.88	(1,046,513.01)
On Net block of Property, Plant and Equipment	-	-
On Fair valuation of financial instruments	(432,324.88)	1,478,837.89
Closing Balance	-	432,324.88
Deferred tax Assets:		
Opening Balance	207,049.89	11,574,897.78
On Provision for employee benefits	6,514,621.76	-
On Impairment of loans	-	(11,574,897.78)
On Effective interest on fixed deposit	-	207,049.89
Closing Balance	6,721,671.65	207,049.89
Deferred Tax Asset/(liability)	6,721,671.65	639,374.78

## 4. Depreciation Schedule

BB

Current year											Allfigu	All figures in Nu.
		Gro	Gross Block				Dep	Depreciation			Net 1	Net Block
Description	As at 1st January, 2023	Additions	Adjust- ment	Dispos- als	As at 31st December, 2023	As at 1st January, 2023	For the year	Ad- just- ment	Dis- posals	As at 31st December, 2023	As at 31st December, 2023	As at 31st December, 2022
Vehicles	5,729,312.00	_	(	•	5,729,312.00	3,335,586.87	881,432.62	/		4,217,019.49	P 1	2,393,725.13
Machinery & Furniture fittings	,	1		- T	·		1	U	9	C Cu	5	
Steel Items	15,866,609.32	272,000.00		1	16,138,609.32	5,103,372.54	690,523.58	_	No.	5,793,896.13	10,344,713.19	10,763,236.78
Wooden Articles	10,748,882.96	200,369.00			10,949,251.96	8,657,290.35	299,870.27	1	•	8,957,160.62	1,992,091.34	2,091,592.61
Machinery & Electrical Goods	36,265,806.86	3,936,130.00	-	156,500.00	40,045,436.86	22,751,846.95	2,863,140.31	1	156,500.00	25,458,487.26	14,586,949.60	13,513,959.91
Computer Hardware	137,770,499.78	6,880,180.00	1	296,600.00	144,354,079.78	112,162,426.29	9,484,415.48	1	296,600.00	121,350,241.76	23,003,838.02	25,608,073.49
Misc Items	7,354,710.53	673,922.00	•	•	8,028,632.53	4,358,304.48	842,554.26	•	•	5,200,858.74	2,827,773.79	2,996,406.05
Total	213,735,821.45	11,962,601.00	•	453,100.00	225,245,322.45	156,368,827.48 15,061,936.52	15,061,936.52	•	453,100.00	170,977,664.01	54,267,658.44	57,366,993.97

Previous vear	ear											
			Gross Block	y				Depreciation			Net Block	ock
Description	As at 1st January, 2022	Additions	Adjustment	Disposals	As at 31st December, 2022	As at 1st January, 2022	For the year Adjustment	Adjustment	Disposals	As at 31st As at 31st December, 2022	As at 31st December, 2022	As at 31st December, 2021
Vehicles	4,292,290.00	1,437,022.00	1	,	5,729,312.00	2,580,139.55	755,447.12	0.20	•	3,335,586.87	2,393,725.13	1,712,150.45
Machinery & Furniture fittings	834,134.43	,	'	834,134.43	,	712,906.80	1	,	712,906.80		•	121,227.63
Steel Items	11,393,753.72	5,167,514.60	1	694,659.00	15,866,609.32	4,205,505.71	656,994.66	240,872.17	,	5,103,372.54	10,763,236.78	7,188,248.01
Wooden Articles	7,948,276.56	409,426.20	2,391,180.20	,	10,748,882.96	7,224,858.66	353,400.57	1,079,031.12	•	8,657,290.35	2,091,592.61	723,417.90
Machinery & Electrical Goods	24,150,800.23	9,565,548.00	2,549,458.63	,	36,265,806.86	15,538,444.62	2,524,033.67	4,689,368.65	,	22,751,846.95	13,513,959.91	8,615,257.19
Computer Hardware	151,996,124.65	3,520,462.20	•	17,746,087.07	137,770,499.78	120,705,957.49	9,068,883.07	1	17,612,414.27	112,162,426.29	25,608,073.49	31,290,167.16
Misc Items	4,971,188.87	926,632.00	1,456,889.66	•	7,354,710.53	3,911,577.06	667,928.89	•	221,201.47	4,358,304.48	2,996,406.05	1,059,611.81
Total	205,586,568.46 21,026,605.00	21,026,605.00	6,397,528,49	6.397,528,49 19,274,880.50	213,735,821,45	154,879,389.89	14.026,687.99	6.009,272,14	18,546,522,54	156,368,827.48	57,366,993.97	50,710,080.15

Note-4A Intar	Note-4A Intangible Assests Current year	rrent year								
		Gross Block	lock			Depre	Depreciation		Net 1	Net Block
Description	As at 1st January, 2023	Additions	Disposals/ Adjust- ments	As at 31st December, 2023	As at 1st January, 2023	For the year	Disposals/ Adjust- ments	As at 31st December, 2023	As at 31st December, 2023	As at 31st December, 2022
Software	3,620,500.00	-	1	3,620,500.00	1,045,661.28	557,000.00	-	1,602,661.28	2,017,838.72	2,574,838.72
Total	3,620,500.00	-	-	3,620,500.00	1,045,661.28	557,000.00	-	1,602,661.28	2,017,838.72	2,574,838.72
Previous year										
		Gross Block	ock			Depre	Depreciation		Net 1	Net Block
Description	As at 1st January, 2022	Additions	Disposals/ Adjustments	As at 31st December, 2022	As at 1st January, 2022	For the year	Disposals/ Adjustments	As at 31st December, 2022	As at 31st December, 2022	As at 31st December, 2021
Software	3,325,000.00	295,500.00	•	3,620,500.00	498,750.00	546,911.28	•	1,045,661.28	2,574,838.72	2,826,250.00
Total	3,325,000.00	295,500.00	-	3,620,500.00	498,750.00	546,911.28	-	1,045,661.28	2,574,838.72	2,826,250.00

Druk PNB Bank Ltd.			
Notes forming part	<mark>of Finan</mark> cial Statemen	ts All Civil N	
Note-5. Interest income		All figures in Nu.	
Particulars	31st December, 2023	31st December, 2022	
Interest on Cash Credit	124,933,604.56	91,368,716.25	
Interest on Demand Loan	54,616,793.15	65,073,174.75	
Interest on OD Loan	482,238,251.72	420,761,631.37	
Interest on Term Loan	1,022,204,325.51	852,604,371.10	
Interest from Deposits with Banks in	343,086,299.77	79,683,829.18	
Bhutan Total interest income	2,027,079,274.71	1,509,491,722.65	
	2,021,017,214.11	1,007,171,722.03	
Note-6. Interest expense	21.1 D 1 2022	21.1 D	
Particulars	31st December, 2023		
Fixed Deposit	851,280,765.66	679,789,393.67	
Saving Deposit	240,040,036.57	247,137,157.00	
Recurring deposit	11,032,581.99	11,179,252.00	
Total interest expense	1,102,353,384.22	938,105,802.67	
Note-7. Fee and commission income			
Particulars	31st December, 2023	31st December, 2022	
IDBC and IUBC	27,600.00	217,168.20	
Issue/Cancellation of Drafts/Transfers	107,181.32	115,456.58	
Inland Letters of Guarantee	8,193,088.05	10,314,747.13	
Foreign Letters of Guarantee	32,515,231.46	50,109,401.50	
Foreign Documentary Credits	1,147,768.20	4,394,229.94	
Foreign Bills	75,230.00	14,026.00	
Incidental Charges on Deposits	6,965,382.69	13,863,115.86	
Service Charges/Processing Fees	3,321,531.96	2,847,768.60	
Rent on Safe Deposit Vaults	134,000.00	125,815.00	
ATM/Kiosks Charges	7,029,029.75	10,157,762.19	
ATM inter-change fees from other banks	4,766,450.90	2,824,480.21	
RTGS/NEFT/ECS	25,498,171.92	24,232,177.45	
Others	6,779,838.88	3,423,384.25	
Total fee and commission income	96,560,505.13	122,639,532.91	



~6666÷6660	**************************************	~666 <b>6:</b> 368	<b>10.4</b>	* <u>\$60,000</u> 000		~66 <u>2</u> 6.

	Note-8. Fee and commission expens	se	
2	Particulars	31st December, 2023	31st December, 2022
	Remitting Charges(Including RTGS/	85,300.00	108,750.64
	NEFT/ECS charges)	65,500.00	100,750.04
	ATM/kiosks charges	-	-
	MICR Processing/Clearing Charges/ Interchange Fee	<mark>6</mark> 96,030.20	797,143.20
-	Total fee and commission expense	781,330.20	905,893.84
	Note 0. Other Income		
100	Note-9. Other Income		
1	Particulars	31st December, 2023	31st December, 2022
	Realisations in Written - off Accounts	30,474,066.35	5,417,452.44
	Gain on sale of Property and equipment	6,999.00	74,625.00
	Miscellaneous income- retail banking	890,955.09	520,150.00
	Miscellaneous income- corporate finance	508,500.00	332,950.00
	Total	<b>31,8</b> 80,520.44	6,345,177.44
	Note-10. Impairment losses on finan	cial instruments	
	Particulars	31st December, 2023	31st December, 2022
	Impairment loss allowance on loans and advances	14,727,277.44	156,403,080.72
	Impairment loss allowance on other financial assets	-	-
	Total	14,7 <sub>2</sub> 7,277.44	156,403,080.72
	Note-11. Personnel expenses		
ĺ	Particulars	31st December, 2023	31st December, 2022
	Wages and salaries	131,261,278.76	105,817,847.59
	Social security contributions	<b>6,3</b> 24,454.56	5,987,424.81
	Gratuity expense	<b>4,2</b> 68,210.90	4,470,712.71
	Leave encashment	<b>7,4</b> 95,527.31	7,533,861.82
	Separation and travelling expense	<b>2</b> 50,848.37	348,538.62
	Leave fare concession	<b>2,0</b> 79,000.00	2,189,688.00

### Refer Note- 2.21 for disclosure related to post-employment defined benefit plans

Staff welfare expense

Total

Note-12. Other expenses		
Particulars	31st December, 2023	31st December, 2022
Advertising and marketing	2,886,074.50	1,267,916.00
Stationery and Printing	2,305,488.95	2,461,194.00
Travel	6,512,808.72	8,540,205.61

**5,6**21,434.85

**157,3**00,754.75

5,057,247.55

131,405,321.10

Transportation and Conveyance Charges	665,254.50	273,285.00
Annual Maintenance Charges and repairs of SFF	10,952,562.11	8,986,526.85
Outsourcing of Financial services	48,652,192.73	37,077,069.65
Professional fees	950,000.00	950,000.00
Audit Fees	325,000.00	325,000.00
Director Sitting Fees	620,000.00	620,000.00
Rent for office premises	20,871,368.80	19,055,504.00
Postage	84,539.00	88,918.00
Telephone	3,037,935.46	2,935,711.03
Telex/Fax/Swift	135,169.37	159,664.80
Networking	12,390,931.62	11,706,851.08
Software Charges	6,732,149.00	6,934,646.00
Legal Charges	1,153,300.59	774,102.66
Insurance	1,506,592.40	1,613,112.00
Repair and Maitenance: Rented Premises	11,238.00	201
Repair and Maitenance: MCC	143,605.80	184,271.00
Newspapers and Periodicals	149,450.00	137,080.00
Entertainment	1,695,371.05	3,122,812.90
Sumptuary	959,452.25	921,816.70
Recruitment and Training	409,479.20	380,141.00
Loss on Sale of property and equipment	-	-
Water and Electricity	1,134,834.95	1,363,969.05
Miscellaneous expense	43,843,210.26	16,568,532.35
Total	169,328,009.26	126,448,129.68

Note-13. Cash and cash equivalents		
Particulars	31st December, 2023	31st December, 2022
CRR balance with central bank	2,059,264,390.07	1,549,098,844.99
Current account with central bank	250,000.00	250,000.00
Balance with RMA	1,948,632,554.57	3,656,041,592.80
Cash & Balances with Central Bank	4,008,146,944.64	5,205,390,437.79
Cash in hand	165,552,535.41	124,375,909.23
Cash and balances with other banks	280,010,182.04	528,560,751.40
Cash & cash equivalents	445,562,717.45	652,936,660.63
Total	4,453,709,662.09	5,858,327,098.42



Note-18. Deposits from banks		
Particulars	31st December, 2023	31st December, 2022
Balance from other banks in Current Deposits	88,076,633.88	131,641,324.38
Balances with other offices (Imprest)	-	20
Call/Short Term money (Inter-Bank )/ATM	171,446,688.76	135,890,805.99
Payable Total	259,523,322.64	267,532,130.37
1 Otal	257,525,522.01	201,332,130.31
Note-19. Deposits from customers		
Particulars	31st December, 2023	31st December, 2022
Demand Deposits:	2 020 120 170 00	2 055 000 252 04
Current Deposits	2,028,129,170.98	3,857,999,372.06
Savings Bank Deposits	5,345,514,885.78 7,373,644,056.76	5,284,826,827.60 9,142,826,199.66
Term Deposits:	7,373,044,030.70	9,142,820,199.00
Fixed Deposits	17,555,151,208.81	13,170,979,871.00
Recurring Deposits	159,302,855.00	159,897,463.00
	17,714,454,063.81	13,330,877,334.00
T. 4.1	0F 000 000 420 FF	20 450 500 500 66
Total	25,088,098,120.57	22,473,703,533.66
Note-20. Debt securities in issue		
Particulars	31st December, 2023	31st December, 2022
At amortised cost	671,784,747.77	502,696,990.88
Designated as at FVTPL	-	
Total	671,784,747.77	502,696,990.88
Debt securities at amortised cost (All debt securit	ties issued under fixed intere	est rate)
	31st December, 2023	31st December, 2022
Borrowings from other banks	671,784,747.77	502,696,990.88
Total	671,784,747.77	502,696,990.88
Note-21. Provisions		
Particulars	21st December 2022	21 of Dogombor 2022
	31st December, 2023	31st December, 2022
Provision or employee benefits  Gratuity*	26,474,889.84	24,592,686.51
Leave encashment*	5,994,286.39	4,584,531.32
Transfer grant and travelling allowance*	1,160,578.20	1,020,311.62
Transier grant and travening anowarde	33,629,754.43	30,197,529.45
Provision for pending litigations	-	-
Provision for tax	92,795,075.44	75,019,504.78
Total	126,424,829.87	105,217,034.23
*Refer Note-2.21		
Note-22. Other liabilities		
Particulars	31st December, 2023	31st December, 2022
Creditors and accruals	24,094,942.54	24,115,771.49
Interest payable	391,744,338.56	311,470,052.77
Suspended interest	20,632,483.85	20,563,249.95
Others	319,112,187.69	222,522,069.53
TDS payable	242,555,899.76	162,593,406.48
± ¥		
Total	998,139,852.40	741,264,550.22

	BB				15°8
Note-23. Share capital				31st December 2023	31st December 2022
Authorised capital				orac December, 4045	9131 December, 2022
1,000,000,000 Equity Shares of Nu.10 Each	And the second	ł		10,000,000,000.00	10,000,000,000.00
	-	1	J	10,000,000,000,00	10,000,000,000.00
Issued, Subscribed & Paid-up Capital	Chil	Í			
168,004,044 Equity shares of Nu. 10 each*			~	1,680,040,440.00	840,002,022.00
		)		1,680,040,440.00	840,002,022.00
*including 84,002,022 Equity shares of Nu. 10 each @ Nu.17 each (Nu.7 being premium) issued during current financial year as rights issue. The company has paid dividend of 15% on equity shares to their shareholders in the financial year ended 31st December 2023.	ach @ Nu.17 each (Nu.7 being prity shares to their shareholders i	remium) issued duri n the financial year	ng current financial ended 31st Decembe	year as rights issue. r 2023.	
a) Reconciliation of equity shares outstanding at the beginning and at t	at the beginning and at the end	the end of the year			
		31st Dece	31st December, 2023	31st Decer	31st December, 2022
Farticulars		No of shares	Amount	No of shares	Amount
		84,002,022	840,020,220.00	84,000,202.20	840,002,022.00
Add: Share issued during the year	1	84,002,022	840,020,220.00	1	1
Equity shares at the end of the year		168,004,044	1,680,040,440.00	84,000,202.20	840,002,022.00
b) Rights/preferences/restrictions attached to equity shares	equity shares				
The company has only one class of equity shares having a par value of Nu.10 per share (which has been converted during 2014 from Nu. 100 to Nu. 10 as per directions by RMA and RSEB of Bhutan). Each holder of equity shares is entitled to one vote per share. The holders of Equity Shares are entitled to receive dividends as declared from time to time. The dividend proposed by the Board of Directors is subject to the approval of the shareholders in the ensuing Annual General Meeting.	ss having a par value of Nu.10 peity shares is entitled to one vote and of Directors is subject to the	er share (which has per share. The holde approval of the shar	been converted duringers of Equity Shares echolders in the ensure	ng 2014 from Nu. 100 to Ni re entitled to receive divic ing Annual General Meetin	u. 10 as per directions by lends as declared from
In the event of liquidation of the company, the holders of equity shares will be entitled to receive remaining assets of the company, after distribution of all preferential amounts. The distribution will be in proportion to the number of equity shares held by the shareholders.	holders of equity shares will be entry to the number of equity shares	entitled to receive re held by the shareho	maining assets of the Iders.	e company, after distributi	on ot all preterential
Note-24. Nature and purpose of Reserves					
<b>Share Premium</b> Share premium comprises of the premium amount received at the time of		of shares and will b	e utilised in accorda	issue of shares and will be utilised in accordance with The Companies Act of Bhutan.	ct of Bhutan.
Statutory Reserves Special reserve was created by the company, the amount of which will be		ed in compliance wi	utilised in compliance with RMA read with it rules.	rules.	
Retained Earnings					
Represents surplus in statement of Profit and Loss.	OSS.				
Other comprehensive income					

# Note-24. Nature and purpose of Reserves

# Special reserve was created by the company, the amo

## Other comprehensive income

The Company has elected to recognise changes in the fair value of certain investments in equity securities in other comprehensive income. These changes are accumulated within the FVOCI equity investments reserve within equity

### Foreign fluctuation reserve

The translation reserve comprises all foreign currency differences arising from the translation of the financial statements of foreign operations as well as the effective portion of any foreign currency differences arising from hedges of a net investment in a foreign operation.

### Note-25. Earnings per share

The Company's Earnings Per Share (EPS) is determined based on the net profit / (loss) attributable to the shareholders of the Company. Basic earnings per share is computed using the weighted average number of shares outstanding during the year. Diluted earnings per share is computed using the weighted average number of common equivalent shares outstanding during the year.

Particulars	3	1st December, 2023	31st December, 2022
Net Profit / (Loss) attributable to equity shareholders		523,4 <mark>39,</mark> 015.87	209,904,791.12
Nominal value of equity share (in Nu.)		10.00	10.00
Issued and outstanding equity shares at the beginning of the period		84,002,022.00	84,000,202.20
Shares issued during the year		84,002,022.00	
Weighted-average number of equity shares for basic & Diluted EPS (in numbers)		126,003,033.00	84,000,202.20
Basic & Diluted earnings per share (Nu.)		4.15	2.50
Note-26. Commitments and Contingent liabilities			
Note-26. Commitments and Contingent liabilities Particulars	3	1st December, 2023	31st December, 2022
	3	1st December, 2023	31st December, 2022
Particulars  (A) Capital Commitments:  (B) Contingent Liabilities:	3:	1st December, 2023 - - - 29,494,491.27	31st December, 2022 - - - 118,805,647.32
Particulars  (A) Capital Commitments:  (B) Contingent Liabilities: Letter of Credit	3	-	
Particulars  (A) Capital Commitments:  (B) Contingent Liabilities:	3	- - 29,494,491.27	118,805,647.32
Particulars  (A) Capital Commitments:  (B) Contingent Liabilities: Letter of Credit	3	29,494,491.27 2,854,617,188.74	- - 118,805,647.32 3,380,194,894.20
Particulars  (A) Capital Commitments:  (B) Contingent Liabilities: Letter of Credit	3	29,494,491.27 2,854,617,188.74	- - 118,805,647.32 3,380,194,894.20

### Note-27. Leases as lessee

The company has taken a number of branch and office premises on operating lease for banking facility. The leases typically run for a period of 15-20 years, with an option to renew the lease after that date.

The company also has taken space on lease for ATM with contract terms of one to three years. Information about operating leases for which the Company is a lessee is presented below.

Particulars	31st December, 2023	31st December, 2022
Within 1 year	16,753,788.44	18,389,305.47
More than 1 year	116,770,750.10	59,224,812.55



The Bank carries out transactions in the ordinary course of business with the parties who are defined as related parties in the Bhutanese Accounting Standard - BAS 24 (Related Party Disclosures), the details of which are reported below. The pricing applicable to such transactions is based on the assessment of risk and pricing model of the Bank and is comparable with what is applied to transactions between the Bank and its unrelated customers.

### i. Transactions with Key Managerial Personnel (KMPs)

According to Bhutanese Accounting Standard - BAS 24 (Related Party Disclosures) Key Managerial Personnel (KMP) are those having authority and responsibility for planning, directing and controlling the activities of the entity. Such KMPs include the Board of Directors of the Bank (including both Executive and Non-Executive Directors), key employees who are holding directorship in Subsidiary companies of the Bank. Close Family Members (CFM) of the KMPs are those family members who may be expected to influence or be influenced by that KMPs in their dealing with the entity. They may include KMPs domestic partner and children of the KMPs domestic partner and dependents of the KMPs and the KMPs domestic partner.

Name of the Account	Nature of Relationship	Sanction Limit	Balance
Bhutan Silk House	In the name of Director's daughter	14,900,000.0	14,900,000.0
Hotel Riverview	In the name of Director's daughter	34,374,496.8	20,080,877.7
Hotel Riverview (B)	In the name of Director's daughter	11,500,000.0	11,500,000.0
Quality Stones And Aggregates	In the name of Director's son	19,597,587.0	20,890,579.2
Dasho Sangay Wangchuk	Director's son	400,000,000.0	267,792,054.1
Bhutan Spring	In the name of Director's son	60,000,000.0	36,709,361.0
Ash Bahadur Rai	Deputy CEO	1,610,000.0	749,404.0
Kesang Wangchuk	Director's son	77,673,662.0	78,951,836.5
Trowa Theatre	In the name of Director's husband	2,82,20,000.00	15,768,878.7
Yangchen Wangchuk (Hotel Riverview)	In the name of Director's daughter	3,500,000.0	3,993,897.1

### **Key Managerial Remuneration**

Key managerial Person	Nature of Relationship	Nature of Transaction	2023
Vijay Kumar	Chief Executive Officer	Remuneration	4,448,268.66
A. B. Rai	Dy. Chief E <mark>xecutive Officer</mark>	Remuner <mark>ati</mark> on	2,289,736.00
Sunny Nayyar	Executive Vice President	Remuneration	4,073,143.70
Ashish Verma	Executive Vice President	Remuneration	4,214,021.67
Vijaya Sagar Gundala	Sr.Vice President	Remuneration	446,100.50
Darshan Udeshi	Sr.Vice President	Remuneration	3,903,422.55
Sonu Goswami	Sr.Vice President	Remuneration	435,618.18
Santanu Debnath	Sr.Vice President	Remuneration	3,523,934.07
Manoj Chellaiya	Sr.Vice President	Remuneration	2,947,525.15
T C Ghimirey	Executive Vice President	Remuneration	1,652,690.00
Pendray Drukpa	Sr.Vice President	Remuneration	1,064,780.00

### **Dividends paid to the Directors**

S1.#	Name	Nature of Relationship	Dividend Paid 2023
	Director/Associates		
1	Aum Sangay Om	Chairperson	4,200,000.00

### Dividend paid to the relatives of the Directors

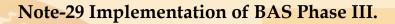
Sl.#	Name	Nature of Relationship	Dividend Paid 2023
1	Dasho Kuenley Wangchuk	Director's Husband	4,200,000.00
2	Dasho Sangay Wangchuk	Director's Son	11,724,463.50
3	Kesang Wangchuk	Director's Son	336,252.00
4	Yangchen Wangchuk	Director's Daughter	4,284.00

### Dividends paid to the Key Managerial Personnel

Sl.# Name		Nature of Relationship	Dividend Paid 2023
1	A.B. Rai	Dy. Chief Executive Officer	6,649.50
2	T C Ghimirey	Executive Vice President	9,001.50

### Dividend paid to the Joint Venture Company (Punjab National Bank, India)

Sl.#	Name	Nature of Relationship	Dividend Paid 2023	
1	PNB, India	Joint Company	64,260,000.00	



### a. Loans and Advances

The provisions made by the group (Specific and General) under GAAP are different from the BFRS 9 requirement which requires an entity to assess the Expected Credit Loss (ECL) based on the 12 months ECL and Lifetime ECL. Therefore, impairment for individually significant loans (similar to BAS 39) and ECL for others have been done in respect of loans and advances in compliance with the BFRS 9.

### b. Deposits

Other banks and customers have invested fixed deposits with the bank at varying simple interest rates. The bank has started recognizing the deposits at revalued figure and the interest at effective interest rate as per BAS 39. The revaluation values are reflected in the financial statements accordingly.

### c. Fair Valuation of Investment (FITI & CIB)

Under the previous BAS (Phase I & II), investment in equity shares were carried at cost. After adoption of BAS 39, the company has fair valued this investment at the date of initial recognition and each reporting period.

	31.12.2023										
Investment in	No. of Shares held	Cost	Net Worth	Total no. Equity Shares	Book Value per share	Investment Value on BS on 31.12.23	Fair Value gain/(loss)				
CIB	17,500.00	1,750,000.00	79,883,223	250,000	319.5328916	5,591,825.60	826,953.39				
FITI	1,200,000.00	12,000,000.00	113,355,992	13,000,000	8.719691721	10,463,630.06	(891,587.60)				

### Note-30 Disclosure of Assets based on maturity

### Loans & Advances

		Maturity Amo			
Particular	Less than 1 year		N	More than 1 year	Total
Cash Credit, Overdraft, Demand Loan		6,224,908.12		733,807.81	6,958,715.93
Term Loan		12,399.15		12,671,659.53	12,684,058.68
Total		6,237,307.27		13,405,467.36	19,642,774.61

All figures in Nu

### Note-31. Financial instruments by category

For amortised cost instruments, carrying value represents the best estimate of fair value.

B // 1			31st Decemb	er, 2023		31st December, 2022			
Particulars	FVT- PL	F	VOCI	Amortis	ed cost	FV	TPL	FVOCI	Amortised cost
Financial assets								7	
Cash and cash equivalents	-	-		445,5	62,717.45		/ -,	-	652,936,660.63
Cash & Balances with Central Bank	_	_		4,008,1	46,944.64			-	5,205,390,437.79
Loans and advances to customers	_	_		19,383,7	41,186.81		17		16,488,375,888.74
Investment securities	-	1	6,055,455.67	6,495,8	89,655.00		W	16,120,089.88	3,391,449,779.56
Other assets	-	-		163,2	67,516.49		-	-	26,005,958.87
Total financial assets	-	1	6,055,455.67	30,496,6	08,020.39		-	16,120,089.88	25,764,158,725.59
Financial liabilities									
Deposits from banks	-	-		259,5	23,322.64	9	)—	-	267,532,130.37
Deposits from customers	-	-		25,088,0	98,120.57	1//	-	-	22,473,703,533.66
Debt securities in issue	_	-		671,7	84,747.77		-	-	502,696,990.88
Other liabilities	-	-		998,1	39,852.40		-	-	741,264,550.22
Total financial liabilities	-	-		27,017,5	46,043.38		-	-	23,985,197,205.13

Note-32. Fair value hierarchy

B .: 1		31st Decemb	er, 2023	31st December, 2022			
Particulars	Level 1	Level 2	Level 3	Level 1	Level 2	Level 3	
Financial assets				No.	2,84		
Investment securities measured at FVOCI – equity instruments	_	16,055,455.67	-	-	16,120,089.88	_	
Total financial assets	_	16,055,455.67	_	-	16,120,089.88	_	
Financial liabilities						7/1	
Financial liabilities	-	-	-	-	-	UKA	
Total financial liabilities	-	-	-	-	-	- '\ P	

**Level 1**: Level 1 hierarchy includes financial instruments measured using quoted prices. This includes listed equity instruments, mutual funds that have quoted price. The fair value of all equity instruments which are traded in the stock exchanges is valued using the closing price as at the reporting period. The mutual funds are valued using the closing NAV.

**Level 2**: The fair value of financial instruments that are not traded in an active market is determined using valuation techniques which maximise the use of observable market data and rely as little as possible on entity specific estimates. If all significant inputs required to fair value an instrument are observable, the instrument is included in Level 2.

**Level 3**: If one or more of the significant inputs is not based on observable market data, the instrument is included in level 3. This is the case for unlisted equity securities, contingent consideration and indemnification asset included in level 3.

### Note-33. Financial risk management objectives and policies

The Company is exposed to various financial risks. These risks are categorized into market risk, credit risk and liquidity risk. The Company's risk management is coordinated by the Board of Directors and focuses on securing long term and short term cash flows. The Company does not engage in trading of financial assets for speculative purposes.

### (A) Market risk

Market risk is the risk that the fair value or future cash flows of a financial instruments will fluctuate because of changes in market prices. Market risk comprises two types of risk: interest rate risk and currency rate risk. Financial instruments affected by market risk include loans and borrowings, payables, receivables and other market changes that affect market risk sensitive instruments.



### (i) Interest rate risk

Interest rate risk is the risk that the fair value or future cash flows of a financial instrument will fluctuate because of changes in market interest rates.

### (ii) Foreign currency risk

Foreign currency risk is the risk that the fair value or future cash flows of a financial instrument will fluctuate because of changes in foreign exchange rates.

### (B) Credit risk

Credit risk is the risk that the counterparty will not meet its obligations under a financial instrument or customer contracts leading to financial loss. The company are exposed to credit risk from its operating activities (primarily advancing loans). The maximum exposure to credit risk is equal to the carrying value of the financial assets. The amount and type of collateral required depends on an assessment of the credit risk of the counter party. Guidelines are in place covering the acceptability and valuation of each type of collateral. The main types of collateral obtained are as follows:

- i) For commercial lending: charges over real estate properties, inventory and trade receivables
- ii) For retail lending: mortgages over residential properties

Management monitors the market value of collateral and will request additional collateral in accordance with the underlying agreement. It is the Bank's policy to dispose of repossessed properties in an orderly manner. The proceeds are used to reduce or repay the outstanding claim. In general, the Bank does not occupy repossessed properties for business use.

### (C) Liquidity risk

Liquidity risk is the risk that the Company will not be able to meet its financial obligations as they become due. The Company manages its liquidity risk by ensuring, as far as possible, that it will always have sufficient liquidity to meet its liabilities when due.

### Note-34. Capital management

For the purpose of the Company's capital management, capital includes issued equity capital and all other equity reserves attributable to the equity holders. The primary objective of the Company's capital management is to maximize the shareholder value and to ensure the Company's ability to continue as a going concern.

The Company has not distributed any dividend to its shareholders in current year. The Company manages the capital structure and makes adjustments to it in the light of changes in economic conditions and the risk characteristics of the underlying assets. No changes were made in the objectives, policies or processes for managing capital during the years ended 31 December 2023.

Note-35: Previous year figures have been regrouped/rearranged to conform to current year's classification.

For Raj Kumar Kothari & Co. Chartered Accountants Firm Registration Number: 320166E

Partner

Membership No: 055208 Place:Thimphu, Bhutan

Date:

Hor and on behalf of the Board of Directors

(Vijay Kumar) Chief Executive Officer

> Aum Sangay Om (Chairperson)

### **Note-36 Events After the Reporting Period**

The board in 61<sup>st</sup> Board of Directors Meeting held in Thimphu, Bhutan on 13.03.2024 proposed a dividend in the ratio of 15% for the income year 2023.

### **Note-37 RMA Disclosures**

### 1. Qualitative Disclosures

### i. Capital Adequacy Ratio

The capital of the bank consists of Tier 1, which forms a core capital and Tier 2, which is a supplementary capital. Tier 1 capital, which constitutes paid up capital; general reserves; share premium; and retained earnings, is Nu. 3.98 billion Compared to Nu. 2.14 billion in previous year.

The Tier 2 capital consists of Exchange Fluctuation Reserve, Research and Development Fund, General Provisions and Subordinated Debts. Tier 2 capital is Nu. 411.84 million compared to Nu. 455.42 million in the previous year.

### ii. Non-performing Loans & Provisioning

Loans and advances of the Bank has been classified under non-performing as per the definition provided in section 4.4 of the RMA Prudential Regulation 2017. In the current year, the gross NPL stands at 0.78% and net NPL stands at 0.04% as against 0.92% and 0.05% respectively in the previous year.

The general provision on loans and advances provided by the Bank for the current year is Nu. 213.48 million and the specific provision is Nu. 146.22 million during the year compared to Nu. 241.70 million and Nu. 126.99 million respectively in the previous year.

### iii. Risk Management

DPNBL has introduced risk management function formally to monitor and manage various risks the Bank is exposed to. The bank has now implemented a comprehensive written policy on Risk Management to identify, measure, manage and mitigate the risk. The policy also has a detailed controlling tools, methodologies and reporting principles. The major risks the policy emphasizes are Credit Risk, Market Risk, Operational Risk and Liquidity Risk.

The risk governance structure is defined in three tiers, namely the Board Level Committee, Management Level Committee and Functional Risk Organization. Under Functional Risk Organization, we have Risk Management Department (RMD) which consists of three sub units, namely, Credit Risk Management Unit, Market Risk Management Unit and Operational Risk Management Unit. However, presently these Units are not handled separately by different personnel but managed together under RMD. As the Risk function matures in the Bank, the said Units will be handled by experienced personnel in the future reporting to Head of Risk. Credit Risk forms the

major risk of the Bank. The Bank has a robust credit approval process in place to assess the credit worthiness of a client to receive credit.

Under Credit Risk we monitor the concentration risk- single borrower limit, Bank borrower limit, sector limit rating grade concentration and also the prohibited industry/ sector or product. These risks were managed well within the pre-approved limits during the year.

Under market risk, the Bank monitors the net Foreign Exchange position, movement of equity/commodity prices and Interest rate risk. Currently there is no tolerance limit defined for equity/commodity risk and the Interest Rate Risk.

Operational Risk is enterprise-wide. The Bank has implemented robust measures and processes in all operational areas in accordance with the standard operational procedures (SOP) and anti-money laundering and combating the financing of terrorism policy.

Besides the above risks, the Bank also monitors liquidity risk, reputation risk, strategic risk which are material to the Bank.

### 2. Quantitative Disclosure

The disclosures are as per the requirements under section 3.2.2 of Macro-prudential rules and regulations–Disclosure Requirements and the figures are presented in "000" Ngultrum unless specified.

### 3. Tier 1 Capital and its Sub-component

S1.#	Particular	Year 2023	Year 2022	
1	Total Tier I Capital			
a	Paid up Capital	1,680,040.44	840,002.00	
b	General Reserve	877,357.94	605,218.01	
С	Share Premium Account	<b>74</b> 1,164.95	153,151.00	
d	Retained Earning	686,962.33	546,299.28	
	Total	3,985,525.66	2,144,670.10	

### i. Tier 2 Capital and its Sub-components

S1.#	Particular		Υe	ear 2023	Year 2022	
1	<b>Total Tier II Capital</b>					
a	Exchange Fluctuation Reserve			69,363.72		63,889.89
b	General Provision		2	13,486.70		241,698.59
С	Assets Pending Foreclosure Re	eserve		-	1000	-
d	Subordinate Debt		1	50,000.00		1,50,000.00
e	Other Comprehensive Income	/(loss)	(2	21,002.32)		(161.48)
	Total		4	11,848.10		455,427.00

### ii. Risk weighted Assets

Risk Weighted Assets	Balance She	et Amount		Risk Weigl	nt Amount
	Year 2023	Year 2022	Risk Weight	Year 2023	Year 2022
L & A other than LAFD & NPL	17,713,247,798.61	15,858,847,799.54	100%	17,713,2 <mark>47,798.6</mark> 1	15,858,847,799.54
NPL Less specific Prov. & Suspense Interest	7,186,786.972	7,965,214.69	150%	10,780,180.46	11,947,822.04
Claim on Commercial Bank	3,639,032,054.47	186,813,245.09	20%	727,806,410.89	37,362,649.02
Bonds/ Securities	498,800,000.00	1,539,310,205.69	20%	99,760,000.00	307,862,041.14
Claims on FIs in India	126,834,575.38	295,870,600.62	50%	63,417,287.69	147,935,300.31
Fixed Assets	56,285,494.17	-	100%	56,285,494.17	-
Other Assets	2,087,886,665.40	-	100%	2,087,886,665.40	7
Off-balance sheet items (Direct Credit Substitute)	1,396,031,756.825	3,301,544,249.20	100%	1,396,031,756.83	3,301,544,249.20
Operational Risk	0			M.	
	25,525,305,131.83	21,250,293,147.52		22,155,215,594.05	19,725,441,693.93

### iii. Loans and NPL by Sectorial Classification

		Year 2	2023	Year 2	2022
S1.#	Particular	<b>Total Loans</b>	NPL	<b>Total Loans</b>	NPL
a	Agriculture	8,068.48	-	18,691.68	-
b	Manufacturing/Industry	4,097,770.61	-	3,330,287.07	-
С	Services & Tourism	4,206,048.43	119,887.12	4,238,918.11	121,590.03
d	Trade & Commerce	2,2 <mark>77,539.33</mark>	14,318.54	2,106,772.28	14,618.54
e	Housing	6,093 <mark>,322.12</mark>	2,634.59	4,821,388.29	2,702.59
f	Transport	159,388.17	16,263.60	169,241.71	16,107.50
g	Personal Loan	298,801.76	-	262,472.79	495.30
h	Education Loan	577,528.79	-	614,789.09	_
i	Loan Against Term Deposits	1,209,455.37	-	647,238.51	-
j	Loan to FI(s)	-	-	-	-
k	Staff Loan (Incentive)	131,849.58	-	126,478.19	-
1	Others	583,001.97		403,126.73	-
	Grand Total	19,642,774.61	153,103.85	16,739,404.46	155,513.96

### iv. Loans (Over-draft and term loans) by type of counter-party

S1.#	Particular	Year 2023	Year 2022
1	Overdraft	-	
a	Government Corporations	565,194.00	-
b	Private Companies	1,096,527.00	1,735,424.26
С	Individuals	4,577,737.63	3,594,859.90
d	Non-Bank Financial Institutions	-	ı
	Total	6,239,458.63	5,330,284.16
2	Term Loan	18,809.00	
a	Government Corporations	-	-
b	Private Companies	1,791,747.00	2,076,387.58
С	Individuals	11,592,760.00	9,332,732.72
	Total	13,403,316.00	11,409,120.30
	Total Loans	19,642,774.63	16,739,404.46

### v. Non-Performing Loans and Provisions

S1.#	Particulars	Year 2023	Year 2022
1	Gross Loans	19,642,774.63	16,739,404.46
1	Amount of NPLs (Gross)	153,103.85	155,513.96
	Substandard	17,270.77	18,046.67
	Doubtful	21,143.65	21,626.80
	Loss	114,689.43	115,840.49
2	Specific Provisions	1,10,535.20	126,985.49
	Substandard	3,072.93	18,418.87
and in	Doubtful	10,054.30	10,285.97
1	Loss	97,407.97	98,280.65
11	Additional Provision (As per RMA direction)	-	-
	Total Provision	3,67,046.30	368,684.03
3	Interest in Suspense	20,222.64	20,563.25
	Substandard	1,906.13	1,948.56
1000	Doubtful	1,035.05	1,054.85
	Loss	17,281.46	17,559.84
4	Net NPLs	21,310.96	7,965.22
	Substandard	12,291.72	-2,320.76
	Doubtful	9,019.25	10,285.98
(6)	Loss	0.00	-
1	Net Loans	1,94,69,448.10	16,370,720.43
5	Gross NPLs to Gross Loans	0.78%	0.93%
6	Net NPLs to Net Loans	0.04%	0.05%
7	General Provisioning	256,511.1	241,698.59
	Standard	255,743.38	234,099.14
	Watch	767.76	7,599.45

### iv. Concentration of Credit and Deposits

S1.#	Particular	Year 2023	Year 2022
1	Total Loans of 10 Largest borrowers	3,718,007.52	3,215,705.13
	Total Loans	19,642,774.63	16,739,404.46
2	As % of total loans	18.93%	19.21%
3	Total deposits of 10 largest deposits	11,563,564.39	8,681,508.22
	Total deposits	25,347,621.44	22,741,235.66
4	As % of total deposits	45.62	38.18

### v. Exposure of 5 Largest NPL accounts

S1.#	Particular	Year	r 2023	Year 2022
1	Five Largest NPL Accounts		150,151.62	146,722.67
	Total NPL		153,103.85	155,513.96
2	As % of total NPLs		98.07%	94.35%

### 4. RMA Disclosures

The Bank has received Nu. 150 Million from the Ministry of Finance, RGoB 0n 9th April 2014 in the form of subordinated debt (150,000 scripts of subordinated bonds at face value of Nu. 1,000/-each) having maturity of 10 years and coupon rate of 6%, payable annually.

### **5.** Details on Loan Charge off during the 2023 as "Off Balance Sheet No Loan charged off during 2023

